# AUTOMATIC GENERATION OF NATURAL LANGUAGE SUMMARIES

**Dimitrios Galanis** 

PH.D. THESIS

DEPARTMENT OF INFORMATICS ATHENS UNIVERSITY OF ECONOMICS AND BUSINESS

2012

## Abstract

Automatic text summarization has gained much interest in the last few years, since it could, at least in principle, make the process of information seeking in large document collections less tedious and time-consuming. Most existing summarization methods generate summaries by initially extracting the sentences that are most relevant to the user's query from documents returned by an information retrieval engine.

In this thesis, we present a new competitive sentence extraction method that assigns relevance scores to the sentences of the texts to be summarized. Coupled with a simple method to avoid selecting redundant sentences, the resulting summarization system achieves state-of-the-art results on widely used benchmark datasets.

Moreover, we propose two novel sentence compression methods, which rewrite a source sentence in a shorter form, retaining the most important information. The first method produces extractive compressions, i.e., it only deletes words, whereas the second one produces abstractive compressions, i.e., it also uses paraphrasing. Experiments show that the extractive method generates compressions better or comparable, in terms of grammaticality and meaning preservation, to those produced by state-of-the-art systems. On the other hand, the abstractive method produces more varied (due to paraphrasing) and slightly shorter compressions than the extractive one. In terms of grammaticality and meaning preservation, the two methods have similar scores.

Finally, we propose an optimization model that generates summaries by jointly se-

lecting the most relevant and non-redundant input sentences. Sentence relevance is estimated using our sentence extraction method, and redundancy is estimated by counting how many word bigrams of the input sentences occur in the summary. Experimental evaluation with widely used datasets shows that the proposed optimization method ranks among the top perfoming systems.

# Acknowledgements

I would like to thank my parents Kostas and Eleftheria, as well as my sister Maria for their continuous support all these years. I also want to thank three other family members, Aris, Sofia and Panos for their help and positive attitude. A big thank you goes to Christina for her incredible encouragement. I would never forget to thank all the former and current members of AUEB's Natural Language Processing Group for their collaboration, and all friends, expecially Makis Malakasiotis and Makis Lampouras, for their support. Finally, I would like to thank my supervisor Ion Androutsopoulos for his help and support throughout the work of this thesis.

# Contents

Abstract				ii	
A	cknov	vledgem	ents		iv
Co	onten	ts			v
1	Intr	oductio	n		1
	1.1	Motiva	ation		1
	1.2	Contri	bution of tl	nis thesis	2
	1.3	Overv	iew of the r	rest of this thesis	4
2	An	Overvie	w of Text S	Summarization	6
	2.1	Introd	uction		6
	2.2	State-o	of-the-art g	eneration of summaries	8
	2.3	Evalua	ting the co	ntent and readability of summaries	15
		2.3.1	Manual e	valuation	15
		2.3.2	Automati	c evaluations	17
			2.3.2.1	ROUGE	17
			2.3.2.2	Basic Elements	18
			2.3.2.3	Other automatic evaluation measures	19

#### CONTENTS

3	An ]	Introduction to Machine Learning and ILP	21
	3.1	Maximum Entropy classifier	21
	3.2	Support Vector Regression	23
	3.3	Latent Dirichlet Allocation	24
	3.4	Integer Linear Programming	25
4	Sent	tence Extraction	27
	4.1	Introduction and related work	27
	4.2	Our SVR model of sentence extraction	28
	4.3	Preprocessing	30
	4.4	Experiments on DUC 2007 data	31
	4.5	Participation in TAC 2008: Official results and discussion	33
	4.6	Generating summaries from blogs	36
	4.7	Conclusions	39
5	Ext	ractive Sentence Compression	41
	5.1	Introduction	41
	5.2	Related work	43
	5.3	Our method	46
		5.3.1 Generating candidate compressions	47
		5.3.2 Ranking candidate compressions	50
		5.3.2.1 Grammaticality and importance rate	50
		5.3.2.2 Support Vector Regression	52
	5.4	Baseline and T3	53
	5.5	Experiments	54
		5.5.1 Experimental setup	55
		5.5.2 Best configuration of our method	55

#### CONTENTS

		5.5.3	Our method against T3	57
	5.6	Conclu	usions	59
6	Abs	tractive	Sentence Compression	60
	6.1	Introdu	uction	60
	6.2	Prior v	vork on abstractive compression	62
	6.3	The ne	ew dataset	64
		6.3.1	Extractive candidate compressions	66
		6.3.2	Abstractive candidate compressions	66
		6.3.3	Human judgement annotations	67
		6.3.4	Inter-annotator agreement	70
		6.3.5	Performance boundaries	71
	6.4	Our ab	ostractive compressor	73
		6.4.1	Ranking candidates with an SVR	73
		6.4.2	Base form of our SVR ranking component	74
		6.4.3	Additional PMI-based features	75
		6.4.4	Additional LDA-based features	76
	6.5	Best co	onfiguration of our method	77
	6.6	Best co	onfiguration against GA-EXTR	78
	6.7	Conclu	usions and future work	79
7	Gen	erating	Summaries using ILP	82
	7.1	Introdu	uction and related work	82
	7.2	Our m	odels	86
		7.2.1	Estimating sentence relevance using SVR	86
		7.2.2	Baseline summarizers	88
		7.2.3	Extractive ILP model	88

#### CONTENTS

Bil	oliogr	raphy	104	
	A.1	Guidelines	101	
A	Abst	cractive Compression Annotation Guidelines	101	
	8.5	Future work	99	
	8.4	Summary generation		
	8.3	Abstractive compression	98	
	8.2	Extractive compression	98	
	8.1	Sentence extraction	97	
8	Conclusions			
	7.6	Conclusion	96	
	7.5	Our best configuration against state-of-the-art summarizers	95	
	7.4	Best configuration of our models	92	
	7.3	Datasets and experimental setup	91	

viii

# **Chapter 1**

# Introduction

## 1.1 Motivation

"Text Summarization is the process of distilling the most important information from one or more texts to produce an abridged version for a particular task and user." (Section 23.3 of Jurafsky and Martin (2008))

High quality text summarization (TS) is very important, as it would improve search in many applications. For example, today's search engines often return hundreds if not thousands of links to documents (Web pages, PDF files, etc.) when given a complex natural language question or a set of several keywords. The users subsequently have to read these documents to locate the information they need. This is a time-consuming process which could, at least in princliple, be avoided by using an automatic TS system. The system would have to be able to locate the most important and relevant to the query information in the documents returned by a search engine, and generate an informative and coherent summary.

### **1.2** Contribution of this thesis

Most current text summarization systems generate summaries by attempting to extract (select) the most relevant (to a query) and non-redundant sentences from a set of input documents. These sentences are either used verbatim or they are modified appropriately. For example, they may be rewritten in a shorter form (sentence compression) in order to discard their less informative parts and save space in the final summary; usually summaries are constrained to a maximum number words. Sentence compression is usually perfomed by deleting words (extractive compression); however, in some more recent approaches paraphrasing is also used (abstractive compression). There are also methods that regenerate the referring expressions (e.g., pronouns) of the selected sentences to improve the summary's coherence. Finally, there are methods that attempt to produce more concise and fluent summaries by combining sentences into longer ones (sentence fusion) that retain the most important information of the original ones. Relevant summarization methods are presented in the following chapter.

Given this context, the contributions of this thesis to the area of automatic summarization are the following.

Sentence Extraction: A new, competitive method to extract the most relevant sentences of a document collection to be summarized has been developed. The method assigns relevance (salience) scores to the input sentences using a Support Vector Regression (SVR) model (Vapnik, 1998). In contrast to previous SVR-based sentence extraction methods, the extraction method of this thesis uses an SVR trained on examples whose target (ideal, to be predicted) scores are calculated using *n*-gram similarity measures (ROUGE-2 and ROUGE-SU4) that are broadly used for summary evaluation (Lin, 2004). There are also differences in the features used by the SVR of this thesis, compared to previous SVR-based sentence extraction methods. Experimental evaluation has shown that our model coupled with a simple method to avoid selecting redundant sentences manages to generate summaries comparable to those produced by state-of-the-art systems, when summarizing news articles and blog posts.

**Extractive Sentence Compression:** A novel method to generate extractive sentence compressions has also been developed. It operates in two stages. In the first stage, multiple candidate compressions are produced by deleting branches from the dependency tree of the source sentence. To limit the number of candidates, a trained Maximum Entropy classifier (Berger et al., 2006) is employed to reject unlikely actions (e.g., unlikely branch deletions). In the second stage, an SVR model is used to select the best candidate compression, in terms of grammaticality and meaning preservation using mostly syntactic amd semantic features. Experimental evaluation of our extractive compression method has shown that it generates comparable or better compressions, compared to those of a state-of-the-art system.

**Abstractive Sentence Compression:** An additional novel method to generate abstractive compressions was also developed; unlike the previous method, it does not just delete words. This method also operates in two stages. In the first stage, a large pool of candidate sentence compressions is generated. This pool consists of (a) extractive candidates, which are generated with our extractive compression method and (b) abstractives candidates, which are generated by applying paraphrasing rules on the extractive candidates. In the second stage, the best candidates of the pool in terms of grammaticality are kept and they are ranked using an SVR model to select the best one. The feature set of this SVR includes language model scores, the confidence score of the extractive sentence compressor, the number of paraphrasing rules that have been applied, as well as features from word co-occurrence measures and Latent Dirichlet Allocation models (Blei et al., 2003). In order to train and evaluate different possible configurations of this method's SVR, we constructed a new publicly available dataset that contains extractive and abstractive candidates annotated with grammaticality and meaning preservation scores provided by human judges. Experimental evaluation has shown that our abstractive compressor generates more varied (because of the paraphrasing) and slightly shorter sentence compressions, with negligible deterioration in grammaticality and meaning preservation, compared to our extractive sentence compressor.

An Integer Linear Programming model (ILP) for generating summaries: This model attempts to form a summary by selecting the most relevant sentences, avoiding at the same time redundant sentences, i.e., sentences conveying similar information. Relevance is estimated using the SVR of our earlier sentence extraction method; and non-redundancy is estimated by counting how many different 2-grams of the original texts occur in the summary. Following previous work on summarization (Berg-Kirkpatrick et al., 2011), we assume that these 2-grams correspond to different concepts. Experimental results show that our ILP model generates summaries that are better than those produced by our earlier sentence extraction method coupled with simpler techniques to avoid redundant sentences, and better than or comparable to the summaries produced by top performing systems.

## **1.3** Overview of the rest of this thesis

Chapter 2 provides an overview of automatic text summarization. In particular, it presents (a) the most important problems and concepts that are related to the task of automatic summary generation, and (b) the methods that are currently used for summary evaluation. Chapter 3 provides a brief introduction to the machine learning and optimization methods used in this thesis. Chapter 4 discusses the SVR-based sentence extraction method of this thesis. Chapter 5 and 6 present the extractive and abstractive

sentence compression methods of this thesis, respectively. Chapter 7 is devoted to our Integer Linear Programming model for summary generation. Chapter 8 concludes and proposes directions for future research.

# Chapter 2

# **An Overview of Text Summarization**

## 2.1 Introduction

The first algorithms for text summarization (TS) were presented by Luhn (1958) and Edmundson (1969). Several other approaches were presented in the following decades; see chapter 23 of Jurafsky and Martin (2008). Kupiec et al.'s (1995) sentence extraction method was the first among many others that followed which used machine learning or statistical models to generate summaries. Such methods have dominated the last decade in which there has been an increasing interest in TS due to the information overload of the World Wide Web. This interest is indicated by the fact that the National Institute of Standards and Technology (NIST) <sup>1</sup> organized the annual Document Understanding Conference series (DUC, 2001-2007) <sup>2</sup> and continues to organize the annual Text Analysis Conference (TAC, 2008-2011). Both conferences series have focused on summarization and have enabled the researchers to participate in large-scale experiments by providing appropriate datasets.

<sup>&</sup>lt;sup>1</sup>http://www.nist.gov/

<sup>&</sup>lt;sup>2</sup>http://duc.nist.gov/

Text summarization has been explored in texts of different genres and knowledge domains, like news articles (Dang, 2005; Dang, 2006; Dang and Owczarzak, 2008; Dang and Owczarzak, 2009), biomedical documents (Reeve et al., 2007), legal texts (Moens, 2007), computer science papers (Mei and Zhai, 2008), blogs and reviews (Titov and McDonald, 2008; Stoyanov and Cardie, 2006; Lloret et al., 2009) and more recently short stories (Kazantseva and Szpakowicz, 2010). Each of these genres and domains has different characteristics and therefore it is not easy to build a generic system that would succesfully generate summaries in all of them. For example, in review and blog summarization the target is to identify the positive and negative opinions of users (e.g., for products, companies, legislation, persons), whereas in the news domain the target is to identify the pieces of text that convey the most important information for an event (e.g., a bombing). Therefore, in the former case systems may use lexicons which contain words that express positive or negative sentiment (e.g., great restaurant, polite bartender) (Blair-Goldensohn et al., 2008; Nishikawa et al., 2010b; Brody and Elhadad, 2010). By constrast, in the case of news documents such lexicons are typically not used; instead frequency features on words may be used to detect the frequent pieces of text since important information for a certain topic is likely to be repeated across a number of related documents (Conroy et al., 2006; Galanis and Malakasiotis, 2008; Schilder and Ravikumar, 2008; Toutanova et al., 2007).

Apart from their domain and gender or the techniques that are used to generate them, summaries can also be classified as:

- Single or multi-document: Single document summaries are produced from one document each, whereas a multi-document summary summarizes an entire cluster of documents.
- Abstractive or extractive: Extractive summaries are formed by using a combina-

tion of sentences or parts of sentences of the source (input) documents in contrast to abstractive summaries where sentences or parts of sentences of the source documents are reformulated by using different words and phrasings.

• Generic or query-focused: Generic summaries summarize the most important points of the input document(s), while query-focused summaries attempt to answer a user query.

## 2.2 State-of-the-art generation of summaries

The automatic generation of human-like (abstractive) summaries involves very difficult tasks; for example, it requires deep understanding (interpretation) of the original texts and reformulation (regeneration) of the content to be included in the summary, as it is also noted by Kupiec et al. (1995), Sparck Jones (1999) and Murray et al. (2010). The aforementioned tasks are very difficult and the methods that have been proposed to address them can be used succesfully only in restricted domains (Kupiec et al., 1995; Murray et al., 2010). An example of a restricted domain system that produces abstract summaries of meeting conversations was presented by Murray et al. (2010). Initially, the system maps the sentences of the conversations to a general meeting ontology, which contains classes and properties pertaining to meetings. The mapping from sentences to ontology instances is performed using several trained classifiers that, for example, map parts of sentences to entities or classes of the ontology (e.g. meeting action or meeting decision). The summary is then generated from the ontology and its instances using a typical concept-to-text generation system (Reiter and Dale, 2000) that uses lexical resources (e.g., noun phrases, phrase templates) associated with the entities and properties of the ontology.

Summarization approaches that rely on interpretation and concept-to-text generation are not easily applicable to more broader domains like news documents, because a much larger ontology and too many trained classifiers would be needed. Instead, almost all summarization systems for broad domains produce summaries by adopting simpler techniques. They initially extract the most salient sentences of the original texts, a stage known as *sentence extraction*, by using a model that assigns a relevance or importance score to each sentence. Numerous such models have been proposed (Dang and Owczarzak, 2009; Lloret et al., 2009; Toutanova et al., 2007; Schilder and Ravikumar, 2008; Gupta et al., 2007; Amini and Usunier, 2007; Galanis and Malakasiotis, 2008; Conroy et al., 2007) and have been used as components of summarization systems. However, producing summaries by simply copying and pasting the most salient sentences, as identified by the previous stage, leads to the problems discussed below:

**Redundancy**: In the case of multi-document summarization, the source documents share common information and, therefore, sentences extracted from different source documents may repeat the same information. A simple method to avoid such redundancies, is to use a similarity function *Sim* to measure the similarity of each candidate (to be included in the summary) sentence to the sentences that have already been included in the summary. This idea was first proposed by Carbonell and Goldstein (1998) and it is known as the Maximal Marginal Relevance method (MMR). In particular, the method penalizes the relevance score *Rel*(*s*) of each candidate sentence *s* by its similarity to the already selected sentences, as shown below, and selects the candidate with the highest MMR score.

$$MMR(s) = Rel(s) - \lambda \cdot \arg\max_{s_i \in Summary} Sim(s, s_i)$$
(2.1)

 $\lambda$  is tuned using development data.

Discourse incoherence: Also, in the case of multi-document summarization it is un-

likely that the extracted sentences will form a coherent and readable text if presented in an arbitrary order. Barzilay et al. (2002) have shown that sentence ordering affects text readability and comprehension. To tackle this problem, several ordering algorithms have been proposed (Barzilay et al., 2002; Lapata, 2003; Althaus et al., 2004; Bollegala et al., 2005; Bollegala et al., 2006; Karamanis et al., 2009) which operate, however, independently to sentence extraction. This may lead to situations where no appropriate ordering of the extracted sentences exists. Recently, a joint algorithm that simultaneously extracts and orders sentences was proposed (Nishikawa et al., 2010b), and its experimental evaluation showed that it generates more informative and readable summaries of reviews than a baseline system with independent extraction and ordering. It is worth noting that the sentence ordering problem has been shown (Althaus et al., 2004) to correspond to the Travelling Salesman Problem (TSP) which is NP-hard. Therefore, the task of finding the optimal sentence ordering is considered intractable for large number of sentences. Furthermore, there are no good approximation algorithms for TSP (Papadimitriou and Steiglitz, 1998), i.e., polynomial complexity algorithms which find a near-optimal solution.<sup>3</sup>

**Uninformative content**: There are often parts of the selected (extracted) sentences that convey unimportant information or information irrelevant to the user's query (when there is one). This leads to unnatural summaries which do not convey the maximum possible information, as space is wasted. Some summarization systems use sentence compression algorithms to tackle this problem. Sentence compression is the task of producing a shorter form of a grammatical source (input) sentence, so that the new form will still be grammatical and it will retain the most important information of the source. (Jing, 2000). Today, most sentence compression methods are extractive, meaning that

<sup>&</sup>lt;sup>3</sup>Approximation algorithms have a proven approximation ratio which is a lower bound on the value of the solutions the algorithm returns.

they form sentences by only deleting words. Abstractive sentence compression algorithms, however, which are also capable of paraphrasing the source sentences, rather than just deleting words, have also been proposed (Cohn and Lapata, 2008; Ganitkevitch et al., 2011). Published experimental results indicate that summarization systems that used extractive compression to avoid uninformative content (Zajic, 2007; Gillick and Favre, 2009; Conroy et al., 2007; Madnani et al., 2007) managed to include more relevant information in the summaries. However, the linguistic quality (grammaticality) scores of the summaries were seriously affected in a negative way (Gillick and Favre, 2009; Zajic et al., 2006; Madnani et al., 2007) due to the grammatical errors introduced by sentence compression. Recently, a joint extractive sentence compression and sentence extraction system was proposed (Berg-Kirkpatrick et al., 2011) that overcame this problem, i.e., it produced more informative summaries than a non-compressive version of the same system without (significant) loss of linguistic quality. An example summary generated by the system of Berg-Kirkpatrick et al. (2011) is shown in Table 2.1.

**Inappropriate sentence realisation**: Another problem is that the sentences selected for inclusion in the summary may not be appropriately realized, since they are taken from different contexts.

For example, it is very likely that referring expressions (e.g., to objects or people) may not be appropriate, affecting the summary's readability. This was pointed out, for example by Nenkova and McKeown (2003), who also proposed an algorithm that rewrites referring expressions. The algorithm initially uses a coreference resolution system, which attempts to find which noun phrases refer to the same entity (e.g., person). A set of rewrite rules is then applied to revise apropriatelly the referring expressions. An example of effects of Nenkova and McKeown (2003)'s algorithm is illustrated in Table 2.2.

Moreover, in multi-document summarization it is useful to combine (fuse) sentences

The country's work safety authority will release the list of the first batch of coal mines to be closed down said Wang Xianzheng, deputy director of the National Bureau of Production Safety Supervision Administration. With its coal mining safety a hot issue, and attracting wide attention from both home and overseas, China is seeking solutions from the world to improve its coal mining safety system. Despite government promises to stem the carnage the death toll in China's disaster-plagued coal mine industry is rising according to the latest statistics released by the government Friday. Fatal coal mine accidents in China rose 8.5 percent in the first eight months of this year with thousands dying despite stepped-up efforts to make the industry safer state media said Wednesday.

Table 2.1: Example extractive summary produced by Berg-Kirkpatrick's system. The summary was generated from a cluster of source documents of TAC 2008. The parts of the sentences that have been removed using sentence compression are underlined.

**Original summary:** Presidential advisers do not blame **O'Neill**, but they've long recognized that a shakeup of the economic team would help indicate **Bush** was doing everything he could to improve matters. **U.S. President George W. Bush** pushed out **Treasury Secretary Paul O'Neill** and top economic adviser Lawrence Lindsey on Friday, launching the first shake - up of his administration to tackle the ailing economy before the 2004 election campaign.

**Rewritten summary:** Presidential advisers do not blame **Threasury Secretary Paul O'Neill**, but they've long recognized that a shakeup of the economic team would help indicate **U.S. President George W. Bush** was doing everything he could to improve matters. **Bush** pushed out **O'Neill** and White House economic adviser Lawrence Lindsey on Friday, launching the first shake-up of his administration to tackle the ailing economy before the 2004 election campaign.

Table 2.2: Rewriting summary's references using Nenkova's algorithm.

in order to produce more fluent and concise text. Sentence fusion may involve deleting unimportant parts of the sentences and/or reformulating (paraphrasing) their important parts to form a more concise text. A human-created fusion of two sentences is given in Table 2.3; the example is taken from Jing (1999)'s work. The first sentence fusion algorithms were proposed by Jing (2000) and Barzilay and McKeown (2005). Several other fusion algorithms followed (Filippova and Strube, 2008; Elsner and Santhanam, 2011). For example, Barzilay and McKeown (2005)'s algorithm parses the input sentences and finds parts of them that convey the same information. A word lattice is then contructed that contains the common information of the sentences, and finally a path of words from this lattice is selected to form the fused sentence.

Sentence 1: But it also raises serious questions about the privacy of such highly personal information wafting about the digital world.

Sentence 2: The issue thus fits squarely into the broader debate about privacy and security on the internet, whether it involves protecting credit card number or keeping children from offensive information.

*Merged sentence:* But it also raises the issue of privacy of such personal information and this issue hits the head on the nail in the broader debate about privacy and security on the internet.

Table 2.3: Example of sentence fusion. The bold parts of the two input sentences are those which are fused in the final sentence.

## 2.3 Evaluating the content and readability of summaries

#### 2.3.1 Manual evaluation

In the DUC and TAC conferences, summaries are evaluated manually by a number of NIST assessors. Each summary is judged by one assessor, the same one who created the corresponding cluster of documents being summarized. Each cluster contains documents related to a specific topic, specified by a query. The summary is assigned one score for *content responsiveness*, i.e, how well it answers the query, and five scores for five linguistic quality measures, which measure its readability (Dang, 2006). All scores are on scale of 1-5 (Very Poor, Poor, Barely Acceptable, Good, Very Good). The five linguistic quality measures are presented below and were taken from (Dang, 2006).

- Grammaticality: The summary should have no datelines, system-internal formatting, capitalization errors or obviously ungrammatical sentences that make the text difficult to read.
- Non-redundancy: There should be no unnecessary repetition in the summary. Unnecessary repetition might take the form of whole sentences that are repeated, or repeated facts, or the repeated use of a noun or noun phrase (e.g., "Bill Clinton") when a pronoun ("he") would suffice.
- Referential-clarity: It should be easy to identify who or what the pronouns and noun phrases in the summary refer to. If a person or other entity is mentioned, it should be clear what their role in the story is. So, a reference would be unclear if an entity is referenced but its identity or relation to the story remains unclear
- Focus: The summary should have a focus; sentences should only contain information that is related to the rest of the summary.

• Structure and Coherence: The summary must be well-structured and well-organized. The summary should not just be a heap of related information, but it should build from sentence to sentence to a coherent body of information about a topic.

After judging them for readability (linguistic quality) and content responsiveness the summaries are assigned a separate score by the judges which indicates each summary's *overall responsiveness* (based on both content and readability). The latter scores are assigned without the assessors knowing the previous two scores (for content and readability).

Another method for summary evaluation, called the *Pyramid* method, was proposed by Nenkova and Passonneau (2004). It is based on Summarization Content Units (SCU), which are defined by Nenkova and Passonneau (2004) as "sub-sentential content units not bigger than a clause". SCUs are constructed by manually annotating the model (gold, human-written) summaries which are given for each topic. Each SCU has a weight, which indicates how many summaries the SCU it appears in. After manual annotation, SCUs are organized into a pyramid which consists of as many layers as the number of model summaries. Each layer contains only the SCUs of the same weight, for example, the bottom layer contains the SCUs with weights of 1. The top layers contain the most important SCUs. Therefore, the optimal summary should contain all the SCUs of the top layer and all the SCUs of the next layer, and so on up to a maximum depth that corresponds to the size available for the summary. The score of the evaluated summary is the ratio of the sum of the weights of its SCUs to the sum of weights of an optimal summary with the same number of SCUs.

#### 2.3.2 Automatic evaluations

NIST uses also three automatic evaluation measures: ROUGE-2, ROUGE-SU4, and Basic Elements Head-Modifier (BE-HM) (Lin, 2004; Hovy et al., 2005). These measures are also used by researchers to tune their systems in the development stage and to quickly evaluate their systems against previous approaches.

#### 2.3.2.1 ROUGE

ROUGE (Recall-Oriented Understudy for Gisting Evaluation) counts the number of overlapping units (such as n-grams, word sequences, and word pairs) between an automatically constructed summary and a set of reference (human) summaries. Lin (2004) proposed four different measures: ROUGE-N, ROUGE-S, ROUGE-L, and ROUGE-W.

ROUGE-N is an n-gram recall between an automatically constructed summary *S* and a set of reference summaries *Refs*. It is computed as follows:

$$ROUGE-N(S|Refs) = \frac{\sum_{R \in Refs} \sum_{g_n \in R} C(g_n, S, R)}{\sum_{R \in Refs} \sum_{g_n \in R} C(g_n, R)}$$
(2.2)

where  $g_n$  is an *n*-gram,  $C(g_n, S, R)$  is the number of times that  $g_n$  co-occurs in *S* and reference *R*, and  $C(g_n, R)$  is the number of times  $g_n$  occurs in reference *R*.

ROUGE-S measures the overlap of skip-bigrams between a candidate summary and a set of reference summaries. A skip-bigram is any pair of words from a sentence, in the same order as in the sentence, allowing for arbitrary gaps between the two words. One problem with ROUGE-S is that it does not give any credit to a candidate summmary if it does not have any word pair that also co-occurs in the reference summaries, even if the candidate summmary has several *individual* words that also occur in the reference summaries. To address this problem ROUGE-S was extended to count unigrams (individual words) that occur both in the candidate summary and the references. The extended version is called ROUGE-SU. The DUC and TAC conferences and most published papers use ROUGE-2 and ROUGE-SU4 as evaluation measures, because they correlate well with human judges (Lin, 2004). ROUGE-2 is ROUGE-N with N=2 and ROUGE-SU4 is a version of ROUGE-SU where the maximum distance between the words of any skip-bigram is limited to four. The other two aforementioned versions of ROUGE, i.e., ROUGE-L and ROUGE-W, are based on the longest common subsequence between two sentences; however, ROUGE-W gives more credit when the matches are consecutive.

#### 2.3.2.2 Basic Elements

Basic Elements (BEs) are minimal "semantic units" which are appropriate for summary evaluation (Hovy et al., 2005). More precisely, after a number of experiments, Hovy et al. (2005) defined BEs as:

- the heads of major syntactic constituents (noun, verb, adjective, or adverbial phrases) and
- the dependency grammar relations between a head and a single dependent, expressed as a triple < head, modifier, relation >.

The BEs evaluation process creates for each topic a list of BEs from the corresponding human summaries. The elements of the list are then matched to the BEs of the summary being evaluated. From this comparison, a resulting score is computed. More specifically, the BE procedure uses the following modules:

• BE breaker module: This module takes a sentence as input and produces a list of the sentence's BEs as output. To produce BEs, several alternative techniques can be used. Most of them use a syntactic parser and a set of "cutting rules" to extract BEs from the parse tree of the sentence. Hovy et al. (2005) and Hovy et al. (2006)

experimented with Charniak's parser (BE-L), the Collins parser (BE-Z), Minipar (BE-F), and Microsoft's parser, along with a different set of "cutting rules" for each of them.

- Matching module: Several different approaches have been proposed to match the BEs of the summary being evaluated to the ranked list that contains the BEs of the reference summaries. Some of them are:
  - lexical identity: The words must match exactly.
  - lemma identity: The lemmata (base) forms of the words of the BE must match.
  - synonym identity: The words or any of their synonyms match.
  - approximate phrasal paraphrase matching.

The default approach is lexical identity matching. The matching of BEs of the form < head, modifier, relation > may or may not include the matching of their relations. For each BE of the summary being evaluated that matches a BE of a reference summary, the summary being evaluated receives one point. This point is weighted depending on the completeness (relation matched or not) of the match. The final score of the summary being evaluated is (simply) the sum of weighted points it has received.

#### 2.3.2.3 Other automatic evaluation measures

More recently, some new more sophisticated methods for automatic summary evaluation were proposed (Giannakopoulos et al., 2009; Owczarzak, 2009; Tratz and Hovy, 2008) which achieve correlations with human judgements that are comparable or better than those of ROUGE and BE. However, these methods have not been widely adopted so far, because they are more complex than ROUGE (e.g. Owczarzak (2009)'s method requires a dependency parser) and/or their correlation with human judgements is only slightly better than the correlation of other previous automatic evalution measures.

# **Chapter 3**

# A brief Introduction to Machine Learning and Integer Linear Programming

In this chapter, we briefly describe some well known machine learning and optimization methods that are used in this thesis: the Maximum Entropy classifier, Support Vector Regression, Latent Dirichlet Allocation and Integer Linear Programming optimization.

## 3.1 Maximum Entropy classifier

A Maximum Entropy (ME) classifier (Berger et al., 2006) classifies each instance *Y* described by its feature vector  $\vec{x} = \langle f_1, \dots, f_m \rangle$  to one of the classes of  $C = \{c_1, \dots, c_k\}$  by using the following learned distribution:

$$P(c|\vec{x}) = \frac{\exp\left(\sum_{i=1}^{m} w_{c,i} f_i\right)}{\sum_{c' \in C} \exp\left(\sum_{i=1}^{m} w_{c',i} f_i\right)}$$

Y is is classified to the class  $\hat{c}$  with the highest probability.

$$\hat{c} = \arg \max_{c \in C} P(c | \vec{x})$$

 $w_{c,i}$  is the weight of feature  $f_i$  when we calculate the probability for class c, i.e., the classifier learns a different feature weight for  $f_i$  per class c.

To train an ME model, i.e., to learn the  $w_{c,i}$  weights, we can maximize the conditional likelihood of the training data. Assuming that we are given *n* training examples  $(\vec{x}_i, y_i)$  where  $\vec{x}_i$  is a feature vector and  $y_i$  is the correct class of the *i*-th example, the conditional likelihood of the training data is:

$$L(\vec{w}) = P(y_1, \dots, y_n | \vec{x}_1, \dots, \vec{x}_n)$$
(3.1)

If we assume that training instances are independent and identically distributed, then we can write the above formula as follows:

$$L(\vec{w}) = \prod_{i=1}^{n} P(y_i | \vec{x}_i)$$
(3.2)

Instead of maximizing equation 3.2 it is easier to maximize  $\log L(\vec{w})$ :

$$\vec{w}^* = \arg\max_{\vec{w}} \log L(\vec{w}) = \arg\max_{\vec{w}} \sum_{i=1}^n \log P(y_i | \vec{x}_i)$$
 (3.3)

The optimal  $\vec{w}^*$  can be found using, for example, Gradient Ascend; see Manning et al. (2003) for details. In practice, the ME model presented above may overfit the training data leading to poor generalisation (prediction accuracy) on unseen instances. To address this problem, a bias (smoothing) factor is usually added as below to bias the model towards  $\vec{w}$  vectors that assign small (or zero) weights to many features.

$$\vec{w}^* = \arg\max_{\vec{w}} \sum_{i=1}^n \log P(y_i | \vec{x}_i) - \alpha \sum_{j=1}^N w_j^2$$
(3.4)

For a more detailed introduction to ME models consult chapter 6 of Jurafsky and Martin (2008).

#### **Support Vector Regression** 3.2

A Support Vector Regression (SVR) model aims to learn a function  $f : \mathbb{R}^n \to \mathbb{R}$ , which will be used to predict the value of a continuous variable  $Y \in \mathbb{R}$  given a feature vector  $\vec{x}$ 

In particular, given *l* training instances  $(\vec{x_1}, y_1), \dots, (\vec{x_l}, y_l)$  where  $\vec{x_i} \in \mathbb{R}^n$  are the feature vectors and  $y_i \in \mathbb{R}$  is a target real-valued score, an SVR model is learnt by solving the following optimization problem (Vapnik, 1998);  $\vec{w}$  is a vector of feature weights and  $\phi$  is a function that maps feature vectors to a higher dimensional space to allow nonlinear functions to be learnt in the original space. C > 0 and  $\varepsilon > 0$  are given.

$$\min_{\vec{w},b,\vec{\xi},\vec{\xi^*}} \frac{1}{2} \|\vec{w}\|^2 + C \sum_{i=1}^l \xi_i + C \sum_{i=1}^l \xi_i^*$$
(3.5)

subject to:

$$egin{aligned} ec{w} \cdot oldsymbol{\phi}(ec{x}_i) + b - y_i &\leq arepsilon + \xi_i, \ y_i - ec{w} \cdot oldsymbol{\phi}(ec{x}_i) - b &\leq arepsilon + \xi_i^*, \ ec{\xi}_i &\geq 0, \ ec{\xi}_i^* &\geq 0, \ ec{i} &= 1, \dots, l \end{aligned}$$

The purpose of the previous formulas is to learn an SVR model whose prediction  $\vec{w}$ .  $\phi(\vec{x}_i) + b$  for each training instance  $\vec{x}_i$  will not to be farther than  $\varepsilon$  from the target  $y_i$ . However, because this is not always feasible two slack variables  $\xi_i$  and  $\xi_i^*$  are used to measure the prediction's error above or below the target (correct)  $y_i$ . The objective 3.5 minimizes simultaneously the total prediction error as well as  $\|\vec{w}\|$ . The latter is used to avoid overfitting as in the ME models.

The optimization problem is hard due to the (possible) high dimensionality of  $\vec{w}$ . To solve it, the primal form of the optimization problem <sup>1</sup> is transformed to a Langrangian

<sup>&</sup>lt;sup>1</sup>the original form of the optimization problem

dual problem which is solved using a Sequential Minimal Optimization method (Chang and Lin, 2001). The learnt function, which can be used to predict the y value of an unseen instance described by feature vector  $\vec{x}$ , is the following:

$$f(\vec{x}) = \sum_{i=1}^{l} (-a_i + a_i^*) \cdot \phi(\vec{x}_i) \cdot \phi(\vec{x}) + b =$$
(3.6)

$$\sum_{i=1}^{l} (-a_i + a_i^*) \cdot K(\vec{x}, \vec{x}_i) + b$$
(3.7)

where  $a_i$ ,  $a_i^*$  and b are learnt during optimization.  $K(\vec{x}, \vec{x}_i)$  is a kernel function which efficiently computes the inner product  $\phi(\vec{x}_i) \cdot \phi(\vec{x})$  in the higher dimensionality space that  $\phi$  maps to, without explicitly computing  $\phi(\vec{x}_i)$  and  $\phi(\vec{x})$ , as in Support Vector Machines (Vapnik, 1998).

## **3.3** Latent Dirichlet Allocation

Latent Dirichlet Allocation (LDA) (Blei et al., 2003) is a probabilistic Bayesian model of text generation which is based on prior work on Latent Semantic Indexing (LSI) (Deerwester et al., 1990; Hofmann, 1999). LDA assumes that each document collection is generated for a mixture of K topics, and that each document of the collection discusses these K topics to a different extent. It is worth noting that LDA is a bag-of-words model, i.e., it assumes that word order within documents is not important.

Training an LDA model on a (large) document collection for a given, predefined number of topics *K* amounts to learning a) the word-topic distribution P(w|t), and b) the topic-document distribution P(t|d), i.e., to what extent the *K* topics are discussed in each document *d*. Various methods have been proposed to learn these distributions such as variational inference (Blei et al., 2003) and Gibbs Sampling (Steyvers and Griffiths, 2007). Table 3.1 illustrates the word-topic distribution P(w|t) for three topics (from

topic 247	topic 5	topic 43
DRUGS .069	RED .202	MIND .081
DRUG .060	BLUE .099	THOUGHT .066
MEDICINE .027	GREEN .096	REMEMBER .064
EFFECTS .026	YELLOW .073	MEMORY .037
BODY .023	WHITE .048	THINKING .030

Table 3.1: Examples of 3 topics learnt from a corpus of documents using LDA.

a total of 300); as they were learnt from a corpus of documents; the example is from (Steyvers and Griffiths, 2007). For each topic, only the five words with the highest P(w|t) are shown.

Given a trained LDA model and an unseen document  $d_{new}$  we can predict its topic distribution  $P(t|d_{new})$  using similar inference methods as before (Blei et al., 2003; Steyvers and Griffiths, 2007) but keeping the word-topic distribution as it was estimated during training. We we can also predict the probability of encountering a word w in  $d_{new}$  using the following formula.

$$P(w|d_{new}) = \sum_{t} P(w|t) \cdot P(t|d_{new})$$
(3.8)

## 3.4 Integer Linear Programming

Linear Programming (LP) is a method to optimize (maximize or minimize) a linear objective function subject to linear equality and inequality constraints. The variables used in an LP formulation are called decision variables, and the target is to find the values of decision variables that give the optimal objective value (Papadimitriou and Steiglitz, 1998). More formally, a linear programming problem in its *standard form* is

specified as follows; see details in chapter 29 of Cormen et al. (2001):

$$z = c^T \cdot x \tag{3.9}$$

subject to:

$$A \cdot x \le b,$$
$$x \ge 0$$

where  $x \in \mathbb{R}^n$  is the vector of decision variables,  $c \in \mathbb{R}^n$ , *A* is an  $m \cdot n$  real-valued matrix and  $b \in \mathbb{R}^m$ . The target is to optimize *z*.

Integer linear programming (ILP) problems are a special case of LP problems, where all the decision variables are constrained to be integers. Unlike LP problems with realvalued desision variables which can be solved in polynomial time, ILP problems are NPhard. The Mixed ILP problem, where only some variables are required to be integers, is also NP-hard, and the same applies to the 0-1 ILP problem, where all variables are required to be 0 or 1. Techniques that are used to solve efficiently the ILP problems include Branch-and-Bound and Branch-and-Cut; both methods guarantee finding an optimal solution.

# **Chapter 4**

# **Sentence Extraction**<sup>1</sup>

## 4.1 Introduction and related work

Most current summarization systems produce summaries by extracting, at least initially, the most salient sentences of the original documents. In earlier systems, the salience of each sentence was usually calculated using a weighted linear combination of features, where the weights were either assigned by experience or by a trial and error process. More recently, regression models, for example Support Vector Regression (SVR Section 3.2) have been used to combine these features, yielding very satisfactory results. For example, Li et al. (2007) trained an SVR model on past DUC data documents. In particular, for every sentence of the documents, one training vector was constructed by calculating: a) some predetermined features and b) a label (a score) which indicates the similarity of the sentence to sentences in the corresponding gold (reference) summaries that were constructed by DUC's judges. The trained SVR model was used to determine the informativeness of each sentence (how much useful information it carries) and its relevance to a given complex query. In DUC 2007, Li et al. (2007)'s system ranked 5th in

<sup>&</sup>lt;sup>1</sup>Part of the work presented in this chapter has been published in (Galanis and Malakasiotis, 2008).

ROUGE-2 and ROUGE-SU4, and 15th in content responsiveness among 32 participants.

Schilder and Ravikumar (2008) adopt a very similar approach with simple features and a score which is calculated as the word overlap between the sentence that was extracted from a document and the sentences in DUC's summaries. Their results are very satisfactory; as they ranked 6th and 2nd in ROUGE-2 in DUC 2007, and 2006 respectively.

We propose a different way to assign a score to each training example. We use a combination of the ROUGE-2 and ROUGE-SU4 scores (Lin, 2004), because these scores have strong correlation with the content responsiveness scores assigned by human judges and measures the information coverage of the summaries. Indeed, experimental results, presented below, show that these scores allow our system to perform very well. We also experiment with different sizes of training sets.

Our sentence extraction models were constructed aiming to generate summaries in response to a complex user query, also taking as input a number of relevant documents that were returned by a search engine for that query. Examples of such queries from the DUC 2006 news summarization track are given below:

## 4.2 Our SVR model of sentence extraction

Our SVR-based sentence extraction uses the following features:

• Sentence position *SP*(*s*):

$$SP(s) = \frac{position(s,d(s))}{|d(s)|}$$

<sup>&</sup>lt;sup>2</sup>NIST did not carry out an evaluation for overall responsiveness in DUC 2007 (Conroy and Dang, 2008).

topic id	query
D0610A	What are the advantages and disadvantages of home schooling? Is the
	trend growing or declining?
D0617H	What caused the crash of EgyptAir Flight 990? Include evidence, theo-
	ries and speculation.
D0622D	Track the spread of the West Nile virus through the United States and
	the efforts taken to control it.

Table 4.1: Examples of topics taken from the DUC 2006 summarization track.

where s is a sentence, position(s, d(s)) is the position (sentence order) of s in its document d(s), and |d(s)| is the number of sentences in d(s).

• Named entities *NE*(*s*):

$$NE(s) = \frac{n(s)}{len(s)}$$

where n(s) is the number of named entities in *s* and len(s) is the number of words in *s*.

- Levenshtein distance LD(s,q): The Levenshtein Distance (Levenshtein, 1966) between the query (q) and the sentence (s) counted in words.
- Word overlap WO(s, q): The word overlap (number of shared words) between the query (q) and the sentence (s), after removing stop words and duplicate words.
- Content word frequency CF(s) and document frequency DF(s) as they are defined by Schilder and Ravikumar (2008). In particular, CF(s) is defined as follows:

$$CF(s) = \frac{\sum_{i=1}^{c_s} p_c(w_i)}{c_s}$$

where  $c_s$  is the number of content words in sentence s,  $p_c(w) = \frac{m}{M}$ , m is the number of occurrences of the content word w in all input documents, and M is the total number of content word occurrences in the input documents. Similarly, DF(s) is defined as follows:

$$DF(s) = \frac{\sum_{i=1}^{c_s} p_d(w_i)}{c_s}$$

where  $p_d(w) = \frac{d}{D}$ , *d* is the number of input documents the content word *w* occurs in, and *D* is the number of all input documents.

Our SVR model of sentence extraction was trained on the DUC 2006 documents. All the sentences of all the documents were extracted, and a training vector was constructed for each one of them, containing the aforementioned 6 features. <sup>3</sup> The score which was assigned to each training vector was calculated as the average of the ROUGE-2 and ROUGE-SU4 of the sentence with the corresponding four model summaries.

#### 4.3 Preprocessing

All training and test sentences were first compressed by using simple heuristics. Specifically, the strings "However,", "In fact", "At this point,", "As a matter of fact,", ", however," and, "also," were deleted, as were some temporal phrases like "here today" and "Today". In addition, a small set of cleanup rules was used to remove unnecessary formatting tags present in the source documents.

 $<sup>^3</sup>We$  use LIBSVM (http://www.csie.ntu.edu.tw/  $\sim \mbox{cjlin/libsvm})$  with an RBF kernel.

#### 4.4 Experiments on DUC 2007 data

To evaluate our SVR model, we used it to construct summaries for the 45 sets of news documents (clusters) that were given in DUC 2007. As in DUC 2006, each summary had to be generated taking into account a complex user query. We used our SVR model, trained on DUC 2006 data, to assign relevance scores to all the sentences of each cluster of DUC 2007 data, and we used the resulting scores to sort the sentences of each cluster. Starting from the sentence with the highest score, we added to the summary every sentence whose similarity to each sentence already in the summary did not exceed a threshold. <sup>4</sup> The similarity was measured using cosine similarity (over tokens) and the threshold was determined by experimenting on DUC 2007 data. i.e., we used the DUC 2007 data as development set.

$$\cos(\vec{v}, \vec{w}) = \frac{\vec{v} \cdot \vec{w}}{|v| \cdot |w|} = \frac{\sum_{i=1}^{N} v_i \cdot w_i}{\sqrt{\sum_{i=1}^{N} v_i^2} \cdot \sqrt{\sum_{i=1}^{N} w_i^2}}$$
(4.1)

In equation above  $\vec{v}$  and  $\vec{w}$  are *N*-dimensional vectors; and  $v_i$  and  $w_i$  are binary variables indicating if the *i*-th word of the vocabulary occurs in the sentences represented by  $\vec{v}$  and  $\vec{w}$ , respectively.

Finally, the summaries that were generated were truncated by keeping their first 250 words, which was the maximum allowed size in DUC 2007. The best configuration of our system achieved 0.113 in ROUGE-2 and 0.165 in ROUGE-SU4, being 5th in both rankings among the 32 participants of DUC 2007. These scores were higher than those of previous SVR-based systems (Li et al., 2007; Schilder and Ravikumar, 2008); see Table 4.2.

We also experimented with different sizes of the training set (DUC 2006 data). The results of these experiments are presented in Table 4.3, which shows that our summa-

<sup>&</sup>lt;sup>4</sup>The SVR-based summarizers of Li et al. (2007) and Schilder and Ravikumar (2008) also employ similar methods for redundancy removal.

system	ROUGE-2	ROUGE-SU4
Li et al. (2007)	0.111	0.162
Schilder and Ravikumar (2008)	0.110	N/A
Our SVR-based summarizer	0.113	0.165

Table 4.2: Comparison of our SVR-based summarizer against previous SVR-based models on DUC 2007 data.

rizer achieves its best results when it is trained with all of the available training examples. In these experiments, we did not use all the compression heuristics and cleanup rules, which is why the ROUGE scores when using all the training data are worse that those reported in Table 4.2.

training vectors	ROUGE-2	ROUGE-SU4
35000	0.10916 (6th)	0.15959 (10th)
22000	0.10769 (9th)	0.15892 (10th)
11000	0.10807 (8th)	0.15835 (12th)
1000	0.10077 (16th)	0.15017 (18th)
10	0.10329 (13th)	0.15313 (16th)
2	0.06508 (30th)	0.11731 (31th)

Table 4.3: Our system's ROUGE scores for different sizes of training datasets. The system is trained on DUC 2006 data and it tested on DUC 2007 data.

# 4.5 Participation in TAC 2008: Official results and discussion

The UPDATE TASK in TAC 2008 was to produce summaries for 48 complex queries provided by the organizers. For each query, two sets of news documents (set A and B) were provided and the task was to produce two summaries, each one containing a maximum of 100 words. The first summary should summarize the documents contained in set A, and the second summary the documents contained in set B given that the reader has already read the set A.

We produced the summary of each set A (for each query) using the summarizer that was described in the previous section. For the summary of each set B, we used the same summarizer, but we rejected the sentences with high similarity to any of the sentences of corresponding set A. We used the same cosine similarity and threshold as before.

Each participating team was allowed to submit up to three runs, i.e., three sets of summaries generated by different configurations of a system. We submitted only one run, trained on data of DUC 2006 and tuned (to select the threshold value) on the data of DUC 2007. The results of our system (team id 2), the best system, and the baseline using automatic and human evaluation are presented in tables 4.4 - 4.9. <sup>5</sup> In total, 72 runs were submitted, 71 were created by the 33 participants and one run was created by NIST's baseline summarizer. The baseline summarizer constructed summaries by selecting the first sentences of the most recent document in the corresponding document set, taking into account the 100 word length limit (Dang and Owczarzak, 2008).

Given that our system did not employ sophisticated sentence compression algorithms its rankings, especially in ROUGE evaluations, were very satisfactory. In human evaluations, which are more reliable we had contradictory results. As expected, our sys-

<sup>&</sup>lt;sup>5</sup>In human evaluations only two runs for each team were evaluated.

	ROUGE-2		ROUGE-SU4		Basic Elements	
	rank score		rank	score	rank	score
Our system	6	0.10012	6	0.13694	20	0.050979
Best system	1	0.1114	1	0.14298	1	0.063896
Baseline	66	0.058229	69	0.092687	69	0.030333

Table 4.4: Automatic evaluations of system summaries for set *A* of TAC 2008 (72 runs).

	Pyramid		Overa	all responsiveness	Linguistic quality	
	rank	score	rank	score	rank	score
Our system	16	0.30265	13	2.6042	38	2.3125
best system	1	0.35929	1	2.7917	1	3.25
Baseline	51	0.18354	35	2.2917	1	3.25

Table 4.5: Manua	l evaluations of sy	stem summaries	for set A of	TAC 2008 (58 m	uns).

	RC	DUGE-2	ROUGE-SU4		Basic Elements	
	rank score		rank	score	rank	score
Our system	4	0.092375	4	0.1316	22	0.053083
best system	1	0.10108	1	0.13669	1	0.075604
Baseline	54	0.059875	59	0.093896	59	0.035083

Table 4.6: Automatic evaluations of system summaries for set *B* of TAC 2008 (72 runs).

	Pyramid		Overa	all responsiveness	Linguistic quality	
	rank	score	rank	score	rank	score
Our system	16	0.24962	20	2.1677	29	2.3958
Best system	1	0.33581	1	2.6042	1	3.4167
Baseline	48	0.14321	46	1.8542	1	3.4167

Table 4.7: Manual evaluations of system summaries for set *B* of TAC 2008 (58 runs).

	RO	uge-2	rouge-SU4		Basic Elements	
	rank score		rank	score	rank	score
Our system	4	0.09623	4	0.13435	19	0.05199
Best system	1	0.10395	1	0.13646	1	0.06480
Baseline	60	0.05896	62	0.09327	60	0.03260

Table 4.8: Automatic evaluations of system summaries for both sets (A and B) of TAC 2008 (72 runs).

	Pyramid		Overa	all responsiveness	Linguistic quality	
	rank	score	rank	score	rank	score
Our system	20	0.28000	18	2.38500	31	2.35400
Best system	1	0.336	1	2.667	1	3.333
Baseline	50	0.166	39	2.073	1	3.333

Table 4.9: Manual evaluations of system summaries for both sets (*A* and *B*) of TAC 2008 (58 runs).

tem did not achieve a good ranking in linguistic quality (redability) because it does not employ algorithms to order the selected sentences. However, in overall responsiveness on set *A*, we ranked 13th out of 58 runs.

We believe that the low linguistic quality (readability) score of our system affect its overall responsiveness score, as it is also reported by Conroy and Dang (2008) and Dang (2006). In particular, Conroy and Dang (2008) and Dang (2006) analyzed the systems' scores of DUC 2006 and they observed that (a) "poor readability could downgrade the overall responsiveness of a summary that had very good content responsiveness" and (b) "very good readability could sometimes bolster the overall responsiveness score of a less information-laden summary".

In future work, other measures, instead of the average of ROUGE-2 and ROUGEsu4 could be used to train the SVR, for example, the measure of Giannakopoulos et al. (2009) which achieves higher correlation with the scores of human judges than ROUGE. Furthermore, the linguistic quality of our summaries could be improved by employing sentence ordering algorithms.

# 4.6 Generating summaries from blogs <sup>6</sup>

In TAC 2008, there was also an opinion summarization track, where the goal was to generate summaries from sets of blogs. We did not participate in this task, however, in post-hoc experiments we explored the effectiveness of our SVR-based summarization system (as was described above) in generating summaries from the TAC 2008 blogs.

The task of the opinion track was to generate a summary for each one of the 22 provided sets of blogs and in response to one or two user queries. The blogs of each set

<sup>&</sup>lt;sup>6</sup>The work and experiments of this section were carried out jointly with G. Liassas and also reported in his B.Sc thesis (Liassas, 2010).

were related to a specific topic and the people asking the queries were seeking information related to the positive and/or the negative opinions expressed therein. Examples of such queries are given below. Each summary had to contain more than 7K non-whitespace characters per query.

topic id	queries
1004	Why do people like Starbucks better than Dunkin Donuts? Why do
	people like Dunkin Donuts better than Starbucks?
1005	What features do people like about Vista? What features do people
	dislike about Vista?
1010	Why do people like Picasa? What do people dislike about Picasa?

Table 4.10: Examples of topics taken from the TAC 2008 opinion summarization track.

Since the blogs were given without any preprocessing we had to remove the unnecessary HTML tags, Javascript code etc. in order to obtain the plain texts. To do so, we used the software packages NReadability and Jericho.<sup>7</sup>

The opinion track was similar to the news summarization track of the previous sections. Therefore, a plausible approach was to use the same SVR-based model that we used for news summarization, again trained on DUC 2006 data, with a cosine similarity measure threshold (tuned on DUC 2007 data) to remove redundant sentences. We generated two sets of summaries (Liassas, 2010): in the first one the summaries were limited to 850 words; in the second one they were limited to 1000 words. In both cases, we also took care not to exceed the 7,000 characters limit.

In the opinion track, summary evaluation was carried out by manually comparing the sentences of each summary to "nuggets", specified by human judges and determin-

<sup>&</sup>lt;sup>7</sup>See http://code.google.com/p/nreadability/ and http://jericho.htmlparser.net/docs/index.html. Liassas (2010) provides further details on the use of these packages.

ing if they matched (if they conveyed the same information). An overall (matching) score was calculated for each summary using a modified version of *F*-score ( $\beta = 1$ ); see (Liassas, 2010) for details. The nuggets were pieces of text extracted from the input documents by human judges; the judges considered them to be answers to the corresponding queries. Some of the participating systems also used additional text snippets that organizers made available for each query. The snippets were obtained using a Question Answering (QA) system and/or human judges. <sup>8</sup> As expected, these systems achieved significantly better F-scores. However, since a QA system is not always available and since some snippets were provided by humans we did not use any snippets. Consequently, we compared our system's output only to the summaries of the 19 teams which also did not use the snippets either. In the following table, we present our system's (SVRNEWS) average F-score on the 22 sets as well as its ranking. Even though our system was trained in a different domain (news articles) it achieved the 3rd best F-score among the 20 teams. The F-score of the best system obtained by consulting the official results of TAC 2008. The F-scores of our systems were estimated by us, using the nuggets provided by the TAC organizers.

system	F-score	rank
SVRNEWS - 850 words	0.189	3rd
SVRNEWS - 1000 words	0.183	3rd
Best system of TAC 2008 opinion summ. (Li et al., 2008)	0.251	1st

Table 4.11: F-score of our system compared to the best system in the TAC 2008 opinion summarization track.

We also experimented with an SVR-based summarizer that used additional features indicating to what extent a sentence conveyed sentiment (positive or negative opinion);

<sup>&</sup>lt;sup>8</sup>http://www.nist.gov/tac/2008/summarization/op.summ.08.guidelines.html

these features based on scores obtained from SentiWordnet a sentiment lexicon. <sup>9</sup> To train and evaluate this system, we used 10 fold cross-validation on the TAC 2008 opinion summarization data, since to the best of our knowledge there were no other appropriate datasets available. The latter system achieved lower scores than our systems of Table. 4.11, but this may be due to the fact training set of the system with additional features was approximately half of the systems of Table. 4.11 (which were trained on DUC 2006 data).

### 4.7 Conclusions

We presented an SVR-based model to select from a cluster of documents the sentences to be included in a summary that answers a given complex query. The model was coupled with a simple technique for redundancy removal, resulting in a summarization system that was used to generate summaries of news articles and blogs. Experimental evaluation has shown that the system achieves state-of-the-art results in both cases.

A limitation of this chapter's system is that instead of jointly maximizing relevance and non-redundancy, it operates greedily by sequentially selecting for inclusion in the summary the most relevant available sentence that is not too similar to an already selected one. As shown by McDonald (2007) such approaches generate non-optimal summaries. Therefore, a non-greedy algorithm that will jointly maximize relevance (the SVR scores) and non-redundancy may be able to generate better summaries. We explore this direction in Chapter 7.

Another important problem is that parts of the selected sentences that are uninformative or irrelevant to the query and can, therefore, be ommited or shortened. We explore possible improvements along this direction in Chapter 5 and 6, where we consider

<sup>&</sup>lt;sup>9</sup>http://sentiwordnet.isti.cnr.it/

extractive and abstractive sentence compression, respectively.

# **Chapter 5**

# **Extractive Sentence Compression**<sup>1</sup>

### 5.1 Introduction

Sentence compression is the task of producing a shortened form of a single input sentence, so that the shortened form will retain the most important information of the original sentence (Jing, 2000). Sentence compression is valuable in many applications, such as, when presenting texts on devices with a limited size screen, like cell phones (Corston-Oliver, 2001), subtitle generation (Vandeghinste and Pan, 2004), and of course text summarization. In summarization, systems that use sentence extraction, sentence compression can be used to produce multiple versions of each original sentence and let the sentence extraction process choose the shortest and most appropriate version (Madnani et al., 2007; Vanderwende et al., 2006; Zajic et al., 2006; Berg-Kirkpatrick et al., 2011).

People use various methods to shorten sentences, including word or phrase removal, using shorter paraphrases, and common sense knowledge. However, reasonable machine-generated sentence compressions can often be obtained by only removing

<sup>&</sup>lt;sup>1</sup>The work presented in this chapter has been published (Galanis and Androutsopoulos, 2010).

words. We use the term *extractive* to refer to methods that compress sentences by only removing words, as opposed to *abstractive* methods, where more elaborate transformations are also allowed. Most of the existing compression methods are extractive (Jing, 2000; Knight and Marcu, 2002; McDonald, 2006; Clarke and Lapata, 2008; Cohn and Lapata, 2009). Although abstractive methods have also been proposed (Cohn and Lapata, 2008), and they may shed more light on how people compress sentences, they do not always manage to outperform extractive methods (Nomoto, 2009). Hence, from an engineering perspective, it is still important to investigate how extractive methods can be improved.

This chapter presents a new extractive sentence compression method that relies on supervised machine learning <sup>2</sup>. In a first stage, the method generates candidate compressions by removing branches from the source sentence's dependency tree using a Maximum Entropy classifier (Berger et al., 2006). In a second stage, it chooses the best among the candidate compressions using a Support Vector Machine Regression (SVR) model (Chang and Lin, 2001). We show experimentally that our method compares favorably to a state-of-the-art extractive compression method (Cohn and Lapata, 2007; Cohn and Lapata, 2009), without requiring any manually written rules, unlike other recent work (Clarke and Lapata, 2008; Nomoto, 2009). In essence, our method is a two-tier overgenerate and select (or rerank) approach to sentence compression; similar two-tier approaches have been adopted in natural language generation and parsing (Paiva and Evans, 2005; Collins and Koo, 2005).

<sup>&</sup>lt;sup>2</sup>The implementation of our method is freely available for download at http://nlp.cs.aueb.gr/software.html

## 5.2 Related work

Knight and Marcu (2002) presented a noisy channel sentence compression method that uses a language model P(y) and a channel model P(x|y), where x is the source sentence and y the compressed one. P(x|y) is calculated as the product of the probabilities of the parse tree tranformations required to expand y to x. The best compression of x is the one that maximizes  $P(x|y) \cdot P(y)$ , and it is found using a noisy channel decoder. In a second, alternative method Knight and Marcu (2002) use a tree-to-tree transformation algorithm that tries to rewrite directly x to the best y. This second method uses C4.5 (Quinlan, 1993) to learn when to perform tree rewriting actions (e.g., dropping subtrees, combining subtrees) that transform larger trees to smaller trees. Both methods were trained and tested on data from the Ziff-Davis corpus (Knight and Marcu, 2002), and they achieved very similar grammaticality and meaning preservation scores, with no statistically significant difference. However, their compression rates (counted in words) were very different: 70.37% for the noisy-channel method and 57.19% for the C4.5based one.

McDonald (2006) ranks each candidate compression using a function based on the dot product of a vector of weights with a vector of features extracted from the candidate's *n*-grams, POS tags, and dependency tree. The weights were learnt from the Ziff-Davis corpus. The best compression is found using a Viterbi-like algorithm that looks for the best sequence of source words that maximizes the scoring function. The method outperformed Knight and Marcu's tree-to-tree method (Knight and Marcu, 2002) in grammaticality and meaning preservation on data from the Ziff-Davis corpus, with a similar compression rate.

Clarke and Lapata (2008) presented an unsupervised method that finds the best compression using Integer Linear Programming (ILP). The ILP obejctive function takes into account a language model that indicates which *n*-grams are more likely to be deleted, and a significance model that shows which words of the input sentence are important. Manually defined constraints (in effect, rules) that operate on dependency trees indicate which syntactic constituents can be deleted. This method outperformed McDonald's (McDonald, 2006) in grammaticality and meaning preservation on test sentences from Edinburgh's "written" and "spoken" corpora.<sup>3</sup> However, the compression rates of the two systems were different (72.0% vs. 63.7% for McDonald's method, both on the written corpus). Napoles et al. (2011) re-evaluated the two methods with the same compression rate; McDonald's method was better in both grammaticality and meaning preservation by a small margin. Both differences, however , were not statistically different.

We compare our method against Cohn and Lapata's T3 system (Cohn and Lapata, 2007; Cohn and Lapata, 2009), a state-of-the-art extractive sentence compression system that learns parse tree transduction operators from a parallel extractive corpus of source-compressed trees. T3 uses a chart-based decoding algorithm and a Structured Support Vector Machine (Tsochantaridis et al., 2004) to learn to select the best compression among those licensed by the operators learnt.<sup>4</sup> T3 outperformed McDonald's (McDonald, 2006) system in grammaticality and meaning preservation on Edinburgh's "written" and "spoken" corpora, achieving comparable compression rates (Cohn and Lapata, 2009). Cohn and Lapata (2008) have also developed an abstractive version of T3, which was reported to outperform the original, extractive T3 in meaning preservation; there was no statistically significant difference in grammaticality.

Nomoto (2009) presented a two-stage extractive method. In the first stage, candi-

<sup>&</sup>lt;sup>3</sup>See http://homepages.inf.ed.ac.uk/s0460084/data/.

<sup>&</sup>lt;sup>4</sup>T3 appears to be the only previous sentence compression method whose implementation is publicly available; see http://www.dcs.shef.ac.uk/~tcohn/t3/.

date compressions are generated by chopping the source sentence's dependency tree. Many ungrammatical compressions are avoided using hand-crafted drop-me-not rules for dependency subtrees. The candidate compressions are then ranked using a function that takes into account the inverse document frequencies of the words, and their depths in the source dependency tree. Nomoto's extractive method was reported to outperform Cohn and Lapata's abstractive version of T3 on a corpus collected via RSS feeds. Our method is similar to Nomoto's, in that it uses two stages, one that chops the source dependency tree generating candidate compressions, and one that ranks the candidates. However, we have experimented with several and more elaborate ranking models, and our method does not employ any manually crafted rules, whereas Nomoto's method appears to rely heavily on manually written drop-me-not rules. Hence, our method is easier to port to new domains and languages.<sup>5</sup>

More recently, Yamangil and Shieber (2010) presented a method that extracts compression rewriting rules from source-compressed parse tree pairs. The method is capable of simultaneoulsy learning the rules and their weights using a Bayesian model trained using various alternative methods (Expectaction Maximization, Gibbs Sampling, Variational Bayes). To produce the parse tree of the compressed sentence, Yamangil and Shieber (2010) use a dynamic programming algorithm (Eisner, 2003) that finds best the parse tree among those allowed by the learned rewriting rules and the source's sentences parse tree. To evaluate their model, Yamangil and Shieber (2010) used 20 source sentences of Edinburgh's "spoken" corpus. The results of human evaluation showed that Yamangil and Shieber's (2010) approach trained using Gibbs Sampling is better in terms of grammaticality and meaning preservation than Cohn and

<sup>&</sup>lt;sup>5</sup>We were unable to reimplement Nomoto's method based on published information, and Nomoto's dataset does not appear to be publicly available. Hence, a direct comparison of the two methods was impossible.

Lapata (2009)'s approach at similar compression rates.

## 5.3 Our method

As already mentioned, our method first generates candidate compressions, which are then ranked. The candidate compressions generator operates by removing branches from the dependency tree of the input sentence (figure 5.1); this stage is discussed in section 5.3.1 below. We experimented with different ranking functions, discussed in section 5.3.2, which use features extracted from the source sentence *s* and the candidate compressions  $c_1, \ldots, c_k$ .

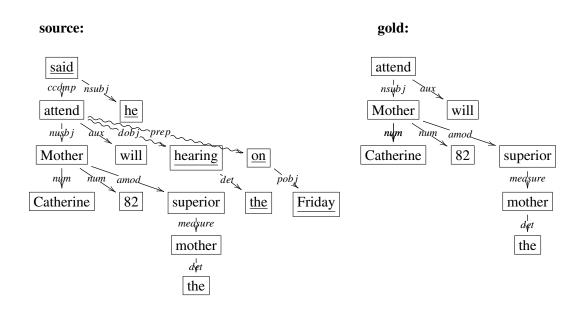


Figure 5.1: Dependency trees of a source sentence and its compression by a human (taken from Edinburgh's "written" corpus). The source sentence is: "Mother Catherine, 82, the mother superior, will attend the hearing on Friday, he said." The compressed one is: "Mother Catherine, 82, the mother superior, will attend." Deleted edges and words are shown curled and underlined, respectively.

#### 5.3.1 Generating candidate compressions

Our method requires a parallel training corpus consisting of sentence-compression pairs  $\langle s,g \rangle$ . The compressed sentences g must have been formed by only deleting words from the corresponding source sentences s. The  $\langle s,g \rangle$  training pairs are used to estimate the propability that a dependency edge e of a dependency tree  $T_s$  of an input sentence s is retained or not in the dependency tree  $T_g$  of the compressed sentence g. More specifically, we want to estimate the probabilities  $P(X_i | context(e_i))$  for every edge  $e_i$  of  $T_s$ , where  $X_i$  is a variable that can take one of the following three values:  $not\_del$ , for not deleting  $e_i$ ;  $del\_u$  for deleting  $e_i$  along with its head; and  $del\_l$  for deleting e along with its modifier. The head (respectively, modifier) of  $e_i$  is the node  $e_i$  originates from (points to) in the dependency tree.  $context(e_i)$  is a set of features that represents  $e_i$ 's local context in  $T_s$ , as well as the local context of the head and modifier of  $e_i$  in s.

The propabilities above can be estimated using the Maximum Entropy (ME) framework (Berger et al., 2006), a method for learning the distribution P(X|V) from training data, where X is a discrete-valued variable and  $V = \langle V_1, \ldots, V_n \rangle$  is a real or discretevalued vector. Here,  $V = context(e_i)$  and  $X = X_i$ . We use the following features in V:

- The label of the dependency edge  $e_i$ , as well as the POS tag of the head and modifier of  $e_i$ .
- The entire head-label-modifier triple of  $e_i$ . This feature overlaps with the previous two features, but it is common in ME models to use feature combinations as additional features, since they may indicate a category more strongly than the individual initial features.<sup>6</sup>

<sup>&</sup>lt;sup>6</sup>see http://nlp.stanford.edu/pubs/maxent-tutorial-slides.pdf.

- The POS tag of the father of  $e_i$ 's head, and the label of the dependency that links the father to  $e_i$ 's head.
- The POS tag of each one of the three previous and the three following words of  $e_i$ 's head and modifier in *s* (12 features).
- The POS tag bi-grams of the previous two and the following two words of  $e_i$ 's head and modifier in *s* (4 features).
- Binary features that show which of the possible labels occur (or not) among the labels of the edges that have the same head as  $e_i$  in  $T_s$  (one feature for each possible dependency label).
- Two binary features that show if the subtree rooted at the modifier of e<sub>i</sub> or e<sub>i</sub>'s *uptree* (the rest of the tree, when e<sub>i</sub>'s subtree is removed) contain an important word. A word is considered important if it appears in the document s was drawn from significantly more often than in a background corpus. In summarization, such words are called signature terms and are thought to be descriptive of the input; they can be identified using the log-likelihood ratio λ of each word (Lin and Hovy, 2000; Gupta et al., 2007). A useful property of the log-likelihood ratio is that the quantity -2logλ is well approximated by the χ<sup>2</sup> distribution (Lin and Hovy, 2000). Using the χ<sup>2</sup> distribution, we consider a word as important if -2logλ > 10.83 (p < 0.001).</li>

For each dependency edge  $e_i$  of a source training sentence *s*, we create a training vector *V* with the above features. If  $e_i$  is retained in the dependency tree of the corresponding compressed sentence *g* in the corpus, *V* is assigned the category *not\_del*. If  $e_i$  is not retained, it is assigned the category *del\_l* or *del\_u*, depending on whether the head (as in the ccomp of "said" in Figure 5.1) or the modifier (as in the dobj of

"attend") of  $e_i$  has also been removed. When the modifier of an edge is removed, the entire subtree rooted at the modifier is removed, and similarly for the uptree, when the head is removed. We do not create training vectors for the edges of the removed subtree of a modifier or the edges of the removed uptree of a head.

Given an input sentence *s* and its dependency tree  $T_s$ , the candidate compressions generator produces the candidate compressed sentences  $c_1, \ldots, c_n$  by deleting branches of  $T_s$  and putting the remaining words of the dependency tree in the same order as in *s*. The candidates  $c_1, \ldots, c_n$  correspond to possible assignments of values to the  $X_i$  variables (recall that  $X_i = not\_del|del\_l|del\_u$ ) of the edges  $e_i$  of  $T_s$ . Hence, there are at most  $3^{m-1}$  candidate compressions, where *m* is the number of words in *s*. This is a large number of candidates, even for modestly long input sentences. In practice, the candidates are fewer, because  $del\_l$  removes an entire subtree and  $del\_u$  an entire uptree, and we do not need to make decisions  $X_i$  about the edges of the deleted subtrees and uptrees. To reduce the number of candidates further, we ignore possible assignments that contain decisions  $X_i = x$  to which the ME model assigns probabilities below a threshold *t*; i.e., the ME model is used to prune the space of possible assignments.

When generating the possible assignments to the  $X_i$  variables, we examine the edges  $e_i$  of  $T_s$  in a top-down breadth-first manner. In the source tree of Figure 5.1, for example, we first consider the edges of "said"; the left-to-right order is random, but let us assume that we consider first the ccomp edge. There are three possible actions: retain the edge  $(not\_del)$ , remove it along with the head "said"  $(del\_u)$ , or remove it along with the modifier "attend" and its subtree  $(del\_l)$ . If the ME model assigns a low probability to one of the three actions, that action is ignored. For each one of the (remaining) actions, we obtain a new form of  $T_s$ , and we continue to consider its (other) edges. We process the edges in a top-down fashion, because the ME model allows  $del\_l$  actions much more often than  $del\_u$  actions, and when  $del\_l$  actions are performed near the root of  $T_s$ , they

prune large parts of the space of possible assignments to the  $X_i$  variables. Some of the candidate compressions that were generated for an input sentence by setting t = 0.2 are shown in Table 5.1, along with the gold (human-authored) compression.

*s*: Then last week a second note, in the same handwriting, informed Mrs Allan that the search was on the wrong side of the bridge.

g: Last week a second note informed Mrs Allan the search was on the wrong side of the bridge.

 $c_1$ : Last week a second note informed Mrs Allan that the search was on the side.

 $c_2$ : Last week a second note informed Mrs Allan that the search was.

 $c_3$ : Last week a second note informed Mrs Allan the search was on the wrong side of the bridge.

 $c_4$ : Last week in the same handwriting informed Mrs Allan the search was on the wrong side of the bridge.

Table 5.1: A source sentence *s*, its gold (human authored) compression *g*, and candidate compressions  $c_1, \ldots, c_4$ .

#### 5.3.2 Ranking candidate compressions

Given that we now have a method that generates candidate compressions  $c_1, \ldots, c_k$  for a sentence *s*, we need a function  $F(c_i|s)$  that will rank the candidate compressions. Many of them are ungrammatical and/or do not convey the most important information of *s*.  $F(c_i|s)$  should help us select a short candidate that is grammatical and retains the most important information of *s*.

#### 5.3.2.1 Grammaticality and importance rate

A simple way to rank the candidate compressions is to assign to each one a score intended to measure its *grammaticality* and *importance rate*. By grammaticality,  $Gramm(c_i)$ , we mean how grammatically well-formed candidate  $c_i$  is. A common way to obtain such a measure is to use an *n*-gram language model trained on a large background corpus. However, language models tend to assign smaller probabilities to longer sentences; therefore they favor short sentences, but not necessarily the most appropriate compressions. To overcome this problem, we follow Cordeiro et al. (2009) and normalize the score of a trigram language model as shown below, where  $w_1, \ldots, w_m$  are the words of candidate  $c_i$ .

$$Gramm(c_i) = \log P_{LM}(c_i)^{1/m} =$$

$$(1/m) \cdot \log(\prod_{j=1}^{m} P(w_j | w_{j-1}, w_{j-2}))$$
(5.1)

The importance rate  $ImpRate(c_i|s)$ , defined below, estimates how much information of the original sentence s is retained in candidate  $c_i$ .  $tf(w_i)$  is the term frequency of  $w_i$  in the document that contained  $\xi$  ( $\xi = c_i, s$ ), and  $idf(w_i)$  is the inverse document frequency of  $w_i$  in a background corpus. We actually compute  $idf(w_i)$  only for nouns and verbs, and set  $idf(w_i) = 0$  for other words.

$$ImpRate(c_i|s) = Imp(c_i)/Imp(s)$$
(5.2)

$$Imp(\xi) = \sum_{w_i \in \xi} tf(w_i) \cdot idf(w_i)$$
(5.3)

The ranking F(c|s) is then defined as a linear combination of grammaticality and importance rate:

$$F(c_i|s) = \lambda \cdot Gramm(c_i) + (1 - \lambda) \cdot \cdot ImpRate(c_i|s) - \alpha \cdot CR(c_i|s)$$
(5.4)

A compression rate penalty factor  $CR(c_i|s) = |c|/|s|$  is included, to bias our method towards generating shorter or longer compressions;  $|\cdot|$  denotes word length in words (punctuation is ignored). We explain how the weigths  $\lambda, \alpha$  are tuned in following sections. We call LM-IMP the configuration of our method that uses the ranking function of equation 5.4.

#### 5.3.2.2 Support Vector Regression

A more sophisticated way to select the best compression is to train a Support Vector Machines Regression (SVR) model to assign scores to feature vectors, with each vector representing a candidate compression. SVR models (Chang and Lin, 2001) are trained using *l* training vectors  $(x_1, y_1), \ldots, (x_l, y_l)$ , where  $x_i \in \mathbb{R}^n$  and  $y_i \in \mathbb{R}$ , and learn a function  $f : \mathbb{R}^n \to \mathbb{R}$  that generalizes the training data (Section 3.2). In our case,  $x_i$  is a feature vector representing a candidate compression  $c_i$ , and  $y_i$  is a score indicating how good a compression  $c_i$  is. We use 98 features:

- $Gramm(c_i)$  and  $ImpRate(c_i|s)$ , as above.
- 2 features indicating the ratio of important and unimportant words of *s* (identified as in Section 5.3.1) that were deleted.
- 2 features that indicate the average depth of the deleted and non deleted words in the dependency tree of *s*.
- 92 features that indicate which POS tags appear in s and how many of them were deleted in c<sub>i</sub>. For every POS tag label, we use two features, one that shows how many POS tags of that label are contained in s and one that shows how many of these POS tags were deleted in c<sub>i</sub>.

To assign a regression score  $y_i$  to each training vector  $x_i$ , we experimented with the following functions that measure how similar  $c_i$  is to the gold (reference) compression g, and how grammatical  $c_i$  is.

• Grammatical relations overlap: In this case,  $y_i$  is the  $F_1$ -score of the dependencies of  $c_i$  against those of the gold compression g. This measure has been shown to

correlate well with human judgements (Clarke and Lapata, 2006b). As in the ranking function of Section 5.3.2.1, we add a compression rate penalty factor.

$$y_i = F_1(d(c_i)), d(g)) - \alpha \cdot CR(c_i|s)$$
(5.5)

 $d(\cdot)$  denotes the set of dependencies. We call SVR-F1 the configuration of our system that uses equation 5.5 to rank the candidates.

• Tokens accuracy and grammaticality: Tokens accuracy,  $TokAcc(c_i|s,g)$ , is the percentage of tokens of *s* that were correctly retained or removed in  $c_i$ ; a token was correctly retained or removed, if it was also retained (or removed) in the gold compression *g*. To calculate  $TokAcc(c_i|s,g)$ , we need the word-to-word alignment of *s* to *g*, and *s* to  $c_i$ . These alignments were obtained as a by-product of computing the corresponding (word) edit distances. We also want the regression model to favor grammatical compressions. Hence, we use a linear combination of the tokens accuracy and grammaticality of  $c_i$ :

$$y_i = \lambda \cdot TokAcc(c_i|s,g) + (1-\lambda) \cdot Gramm(c_i) - \alpha \cdot CR(c_i|s)$$
(5.6)

Again, we add a compression rate penalty, to be able to generate shorter or longer compressions. We call SVR-TOKACC-LM the configuration of our system that uses equation 5.6.

## 5.4 Baseline and T3

As a baseline, we use a simple algorithm based on the ME classifier of Section 5.3.1. The baseline produces a single compression c for every source sentence s by considering

sequentially the edges  $e_i$  of s's dependency tree in a random order, and performing at each  $e_i$  the single action (*not\_del*, *del\_u*, or *del\_l*) that the ME model considers more probable; the words of the chopped dependency tree are then put in the same order as in s. We call this system Greedy-Baseline. We also compare our method against the extractive version of T3 (Cohn and Lapata, 2007; Cohn and Lapata, 2009), a stateof-the-art sentence compression system that was briefly introduced in Section 5.2. T3 applies sequences of transduction operators to the syntax trees of the source sentences. The available tranduction operators are learnt from the syntax trees of a set of sourcegold pairs. Every operator transforms a subtree  $\alpha$  to a subtree  $\gamma$ , rooted at symbols X and Y, respectively.

To find the best sequence of transduction operators that can be applied to a source syntax tree, a chart-based dynamic programming decoder is used, which finds the best scoring sequence  $q^*$ :

$$q^* = \arg\max_{q} score(q; w) \tag{5.7}$$

where score(q; w) is the dot product  $\langle \Psi(q), w \rangle$ .  $\Psi(q)$  is a vector-valued feature function, and w is a vector of weights learnt using a Structured Support Vector Machine (Tsochantaridis et al., 2004).

 $\Psi(q)$  consists of: (i) the log-probability of the resulting candidate, as returned by a tri-gram language model; and (ii) features that describe how the operators of q are applied, for example the number of the terminals in each operator's  $\alpha$  and  $\gamma$  subtrees, the POS tags of the X and Y roots of  $\alpha$  and  $\gamma$  etc.

### 5.5 Experiments

We now present the experimental evaluation of our method against T3 and the baseline.

#### 5.5.1 Experimental setup

We used Stanford's parser (de Marneffe et al., 2006) and ME classifier (Manning et al., 2003).<sup>7</sup> For the (trigram) language model, we used SRILM with modified Kneser-Ney smoothing (Stolcke, 2002).<sup>8</sup> The language model was trained on approximately 4.5 million sentences of the TIPSTER corpus. To obtain  $idf(w_i)$  values, we used approximately 19.5 million verbs and nouns from the TIPSTER corpus.

T3 requires the syntax trees of the source-gold pairs in Penn Treebank format, as well as a trigram language model. We obtained T3's trees using Stanford's parser, as in our system, unlike Cohn and Lapata (2009) that used Bikel's parser (Bikel, 2002). The language models in T3 and our system are trained on the same data and with the same options used by Cohn and Lapata (2009). T3 also needs a word-to-word alignment of the source-gold pairs, which was obtained by computing the edit distance, as in Cohn and Lapata (2009) and SVR-TOKACC-LM.

We used Edinburgh's "written" sentence compression corpus (section 5.2), which consists of source-gold pairs (one gold compression per source sentence). The gold compressions were created by deleting words. We split the corpus in 3 parts: 1024 training, 324 development, and 291 testing pairs.

#### 5.5.2 Best configuration of our method

We first evaluated the three configurations of our method (LM-IMP, SVR-F1, SVR-TOKACC-LM), using the F1-measure of the dependencies of the machine-generated compressions against those of the gold compressions as an automatic evaluation measure. This measure has been shown to correlate well with human judgements (Clarke

<sup>&</sup>lt;sup>7</sup>Both available from http://nlp.stanford.edu/.

<sup>&</sup>lt;sup>8</sup>See http://www.speech.sri.com/projects/srilm/.

#### and Lapata, 2006b).

In all three configurations, we trained the ME model of Section 5.3.1 on the dependency trees of the source-gold pairs of the training part of the corpus. We then used the trained ME classifier to generate the candidate compressions of each source sentence of the training part. We set t = 0.2, which led to at most 10,000 candidates for almost every source sentence. We kept up to 1,000 candidates for each source sentence, and we selected randonly approximately 10% of them, obtaining 18,385 candidates, which were used to train the two SVR configurations; LM-IMP requires no training.

To tune the  $\lambda$  parameters of LM-IMP and SVR-TOKACC-LM in equations 5.4 and 5.6, we initially set  $\alpha = 0$  and we experimented with different values of  $\lambda$ . For each one of the two configurations and for every different  $\lambda$  value, we computed the average compression rate of the machine-generated compressions on the development set. In the rest of the experiments, we set  $\lambda$  to the value that gave an average compression rate of the training part.

We then experimented with different values of  $\alpha$  in all three configurations, in equations 5.4–5.6, to produce smaller or longer compression rates. The  $\alpha$  parameter provides a uniform mechanism to fine-tune the compression rate in all three configurations, even in SVR-F1 that has no  $\lambda$ . The results on the development part are shown in Figure 5.2, along with the baseline's results. The baseline has no parameters to tune; hence, its results are shown as a single point. Both SVR models outperform LM-IMP, which in turn outperforms the baseline. Also, SVR-TOKACC-LM performs better or as well as SVR-F1 for all compression rates. Note, also, that the perfomance of the two SVR configurations might be improved further by using more training examples, whereas LM-IMP contains no learning component.

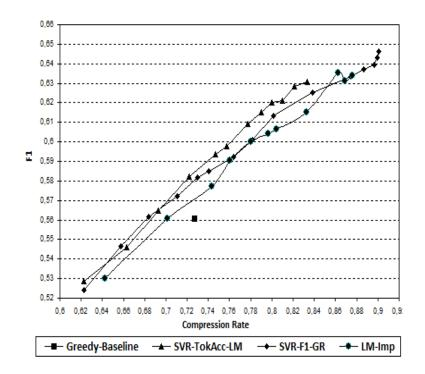


Figure 5.2: Evaluation results on the development set.

#### 5.5.3 Our method against T3

We then evaluated the best configuration of our method (SVR-TOKACC-LM) against T3, both automatically (*F*1-measure) and with human judges. We trained both systems on the training set of the corpus. In our system, we used the same  $\lambda$  value that we had obtained from the experiments of the previous section. We then varied the values of our system's  $\alpha$  parameter to obtain approximately the same compression rate as T3.

For the evaluation with the human judges, we selected randomly 80 sentences from the test part. For each source sentence *s*, we formed three pairs, containing (apart from *s*), the gold compression, the compression of SVR-TOKACC-LM, or the compression of T3, repsectively, 240 pairs in total. Four judges (graduate students) were used. Each judge was given 60 pairs in a random sequence; they did not know how the compressed sentences were obtained and no judge saw more than one compression of the same

source sentence. The judges were told to rate (on a scale from 1 to 5) the compressed sentences in terms of grammaticality, meaning preservation, and overall quality. Their average judgements are shown in Table 5.2, where the *F*1-scores are also included. Cohn and Lapata (2009) have reported very similar scores for T3 on a different split of the corpus (F1: 49.48%, CR: 61.09%).

system	G	М	Ov	F1 (%)	CR (%)
Т3	3.83	3.28	3.23	47.34	59.16
SVR	4.20	3.43	3.57	52.09	59.85
gold	4.73	4.27	4.43	100.00	78.80

Table 5.2: Results on 80 test sentences. G: grammaticality, M: meaning preservation, Ov: overall score, CR: compression rate, SVR: SVR-TOKACC-LM.

Our system outperforms T3 in all evaluation measures. We used Analysis of Variance (ANOVA) followed by post-hoc Tukey tests to check whether the judge ratings differ significantly (p < 0.1); all judge ratings of gold compressions are significantly different from T3's and those of our system; also, our system differs significantly from T3 in grammaticality, but not in meaning preservation and overall score. We also performed Wilcoxon tests, which showed that the difference in the  $F_1$  scores of the two systems is statistically significant (p < 0.1) on the 80 test sentences. Table 5.3 shows the F1 scores and the average compression rates for all 291 test sentences. Both systems have comparable compression rates, but again our system outperforms T3 in  $F_1$ , with a statistically significant difference (p < 0.001).

Finally, we computed the Pearson correlation r of the overall (Ov) scores that the judges assigned to the machine-generated compressions with the corresponding F1 scores. The two measures were found to corellate reliably (r = 0.526). Similar results have been reported by Clarke and Lapata (2006b) for Edinburgh's "spoken" corpus

system	F1	CR
SVR-TOKACC-LM	53.75	63.72
Т3	47.52	64.16

Table 5.3: *F*1 scores on the entire test set.

(r = 0.532) and the Ziff-Davis corpus (r = 0.575).

## 5.6 Conclusions

We presented a new two-stage extractive method for sentence compression. The first stage generates multiple candidate compressions by removing or not edges from the source sentence's dependency tree; an ME model is used to prune unlikely edge deletion or non-deletions. The second stage ranks the candidate compressions; we experimented with three different ranking models, achieving the best results with an SVR model trained with an objective function that combines token accuracy and a language model. We showed experimentally, both via automatic evaluation and with human judges, that our method compares favorably to a state-of-the-art extractive system. Unlike other recent approaches, our system uses no hand-crafted rules and, hence, it is easier to port to new domains and languages.

In the next chapter, we investigate more complex sentence compression tranformations, instead of only removing words.

# **Chapter 6**

# **Abstractive Sentence Compression**<sup>1</sup>

## 6.1 Introduction

As already noted in the previous chapter, methods for sentence compression can be divided in two categories: *extractive* methods produce compressions by only removing words, whereas *abstractive* methods may additionally rephrase expressions of the source sentence. Extractive methods are generally simpler and have dominated the sentence compression literature (Jing, 2000; Knight and Marcu, 2002; McDonald, 2006; Cohn and Lapata, 2007; Clarke and Lapata, 2008; Cohn and Lapata, 2009; Galanis and Androutsopoulos, 2010; Yamangil and Shieber, 2010). Abstractive methods, however, can in principle produce shorter compressions that convey the same information as longer extractive ones. Furthermore, humans produce mostly abstractive compressions (Cohn and Lapata, 2008); hence, abstractive compressors may generate more natural outputs.

When evaluating *extractive* methods, it suffices to have a single human gold extractive compression per source sentence, because it has been shown that measuring the

<sup>&</sup>lt;sup>1</sup>Part of this chapter's work has been published (Galanis and Androutsopoulos, 2011).

similarity (as  $F_1$ -measure of dependencies) between the dependency tree of the gold compression and that of a machine-generated compression correlates well with human judgements (Riezler et al., 2003; Clarke and Lapata, 2006a). With *abstractive* methods, however, there is a much wider range of acceptable abstractive compressions of each source sentence, to the extent that a single gold compression per source is insufficient. Indeed, to the best of our knowledge no measure to compare a machine-generated abstractive compression to a single human gold compression has been shown to correlate well with human judgements.

One might attempt to provide multiple human gold abstractive compressions per source sentence and employ measures from machine translation, for example BLEU (Papineni et al., 2002), to compare each machine-generated compression to all the corresponding gold ones. However, a large number of gold compressions would be necessary to capture all (or at least most) of the acceptable shorter rephrasings of the source sentences, and it is questionable if human judges could provide (or even think of) all the acceptable rephrasings. In machine translation, *n*-gram-based evaluation measures like BLEU have been criticized exactly because they cannot cope sufficiently well with paraphrases (Callison-Burch et al., 2006), which play a central role in abstractive sentence compression (Zhao et al., 2009a). Ways to extend *n*-gram measures to account for paraphrases have been proposed (Zhou et al., 2006; Kauchak and Barzilay, 2006; Padó et al., 2009), but they require accurate paraphrase recognizers (Androutsopoulos and Malakasiotis, 2010), which are not yet available; or they assume that the same paraphrase generation resources (Madnani and Dorr, 2010), for example paraphrasing rules, that some abstractive sentence compressors (including ours) use always produce acceptable paraphrases, which is not the case as discussed below.

Although it is difficult to construct datasets for end-to-end automatic evaluation of abstractive sentence compression methods, it is possible to construct datasets to evaluate the *ranking components* of generate-and-rank abstractive sentence compressors, i.e., compressors that first generate a large set of candidate abstractive (and possibly also extractive) compressions of the source and then rank them to select the best one. In the previous chapter, we presented a generate-and-rank *extractive* sentence compressor, hereafter called GA-EXTR, which achieved state-of-the art results (Galanis and Androutsopoulos, 2010). In this chapter, we aim to construct a similar *abstractive* generate-and-rank sentence compressor. As part of this endeavour, we needed a dataset to automatically test (and train) several alternative ranking components. Hence, we first produced a dataset of this kind, which we also made publicly available.<sup>2</sup>

The dataset we constructed consists of pairs of source sentences and candidate extractive or abstractive compressions. The candidate compressions were generated by first using GA-EXTR and then applying existing paraphrasing rules (Zhao et al., 2009b) to the best extractive compressions of GA-EXTR. We discuss below how the dataset was constructed and how we established upper and lower performance boundaries for ranking components of compressors that may use it. We then present different versions of our abstractive sentence compressor which uses a Support Vector Regression model to rank the available candidates.

## 6.2 Prior work on abstractive compression

The first *abstractive* compression method was proposed by Cohn and Lapata (2008). It learns a set of parse tree transduction rules from a training dataset of pairs, each pair consisting of a source sentence and a single human-authored gold abstractive compression. The set of transduction rules is then augmented by applying a pivoting approach to a parallel bilingual corpus; we discuss similar pivoting mechanisms below. To com-

<sup>&</sup>lt;sup>2</sup>See http://nlp.cs.aueb.gr/software.html.

press a new sentence, a chart-based decoder and a Structured Support Vector Machine (Tsochantaridis et al., 2004) are used to select the best abstractive compression among those licensed by the rules learnt.

The dataset that Cohn and Lapata (2008) used to learn transduction rules consists of 570 pairs of source sentences and abstractive compressions. The compressions were produced by humans who were allowed to use any transformation they wished. We used a sample of 50 pairs from that dataset to confirm that humans produce mostly abstractive compressions. Indeed, 42 (84%) of the compressions were abstractive, and only 7 (14%) were simply extractive.<sup>3</sup> We could not use that dataset, however, for automatic evaluation purposes, since it only provides a single human gold abstract compression per source, which is insufficient as already discussed.

Zhao et al. (2009a) presented a sentence paraphrasing method that can be configured for different tasks, including a form of sentence compression. For each source sentence, Zhao et al.'s method uses a decoder to produce the best possible paraphrase, much as in phrase-based statistical machine translation (Koehn, 2009), but with phrase tables corresponding to paraphrasing rules (e.g., "X is the author of Y"  $\approx$  "X wrote Y") obtained from parallel and comparable corpora (Zhao et al., 2008). The decoder uses a log-linear objective function, the weights of which are estimated with a minimum error rate training approach (Och, 2003). The objective function combines a language model, a paraphrase model (combining the quality scores of the paraphrasing rules that turn the source into the candidate paraphrase), and a task-specific model; in the case of sentence compression, the latter model rewards shorter candidate paraphrases.

We note that Zhao et al.'s method (2009a) is intended to produce paraphrases, even when configured to prefer shorter paraphrases, i.e., the compressions are still intended

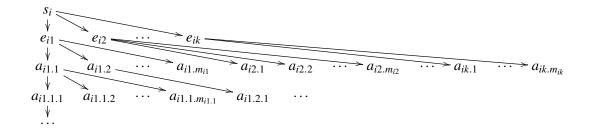
<sup>&</sup>lt;sup>3</sup>Cohn and Lapata's dataset is available from http:// staffwww.dcs.shef.ac.uk/people/T.Cohn/t3/# Corpus. One pair (2%) of our sample had a 'compression' that was identical to the input.

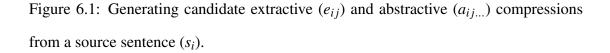
to convey the same information as the source sentences. By contrast, most sentence compression methods (both extractive and abstractive, including ours) are expected to retain only the most important information of the source sentence, in order to achieve better compression rates. Hence, Zhao et al.'s sentence compression task is not the same as the task we are concerned with, and the compressions we aim for are significantly shorter.

More recently, Ganitkevitch et al. (2011) presented a method that extracts a synchronous context-free grammar (SCFG) of rewriting paraphrase rules from bilingual parallel corpora. This grammar along with the source sentence are given to an SMT decoder (Chiang, 2007; Li et al., 2009) which selects the sequence of rule applications to compress the source sentence. However, the extracted grammar does not permit deletions of syntactic constituents, unlike previous approaches (Cohn and Lapata, 2008) and this limits its compressive effectiveness. To tackle this problem, Ganitkevitch et al. (2011) manually add a set of SCFG rules that permit the deletion of adjectives, adverbs and determiners. They compared their overall method to the extractive method of Clarke and Lapata (2006a), and they showed by human evaluation that their method performed better in meaning preservation, with a statistically significant difference (Ganitkevitch et al., 2011). In grammaticality, Ganitkevitch et al.'s method performed worse than Clarke and Lapata's, but this difference was not statistically significant.

#### 6.3 The new dataset

Figure 6.1 summarizes the process we used to construct the new dataset of this chapter. We used source sentences from the 570 pairs of Cohn and Lapata (Section 6.2). This way a human gold abstractive compression is also available for each source sentence, though we do not currently use the gold compressions in our experiments. We actually





used only 346 of the 570 source sentences of Cohn and Lapata, reserving the remaining 224 for further experiments.<sup>4</sup>

To obtain candidate compressions, we first applied GA-EXTR (our extractive sentence compressor of the previous chapter) to the 346 source sentences, and we then applied the paraphrasing rules of Zhao et al. (2009b) to the resulting extractive compressions; we provide more information about the paraphrasing rules below. We decided to apply paraphrasing rules to extractive compressions, because we noticed that most of the 42 human abstractive compressions of the 50 sample pairs from Cohn and Lapata's dataset that we initially considered (Section 6.2) could be produced from the corresponding source sentences by first deleting words and then using shorter paraphrases, as in the following example.

source: Constraints on recruiting are constraints on safety and have to be removed.

extractive: Constraints on recruiting have to be removed.

abstractive: Recruiting constraints must be removed.

<sup>&</sup>lt;sup>4</sup>The 346 sources are from 19 randomly selected articles among the 30 that Cohn and Lapata drew source sentences from.

#### 6.3.1 Extractive candidate compressions

Recall that GA-EXTR, which we first applied to the dataset's source sentences, generates extractive candidate compressions by pruning branches of each source's dependency tree; a Maximum Entropy classifier is used to guide the pruning. Subsequently, GA-EXTR ranks the extractive candidates using a Support Vector Regression (SVR) model, which assigns a score  $F(e_{ij}|s_i)$  to each candidate extractive compression  $e_{ij}$  of a source sentence  $s_i$  by examining features of  $s_i$  and  $e_{ij}$ .

We trained GA-EXTR on approximately 1,050 pairs of source sentences and gold human extractive compressions, obtained from Edinburgh's 'written' extractive dataset. <sup>5</sup> For each source  $s_i$ , we kept the (at most)  $k_{max} = 10$  extractive candidates  $e_{ij}$  with the highest  $F(e_{ij}|s_i)$  scores.

#### 6.3.2 Abstractive candidate compressions

We then applied Zhao et al.'s (2009b) paraphrasing rules to each one of the extractive compressions  $e_{ij}$ . The rules are of the form  $left \leftrightarrow right$ , with left and right being sequences of words and slots; the slots are part-of-speech tagged and they can be filled in with words of the corresponding categories. Examples of rules are shown below.

- get rid of  $NNS_1 \leftrightarrow$  remove  $NNS_1$
- get into  $NNP_1 \leftrightarrow enter NNP_1$
- $NNP_1$  was written by  $NNP_2 \leftrightarrow NNP_2$  wrote  $NNP_1$

<sup>&</sup>lt;sup>5</sup>See http://jamesclarke.net/research/resources+ The source sentences of that dataset are from 82 documents. The 1,050 pairs that we used had source sentences from 52 out of the 82 documents. We did not use source sentences from the other 30 documents, because they were used by Cohn and Lapata (2008) to build their abstractive dataset (Section 6.2), from which we drew source sentences for our dataset.

Roughly speaking, the rules were extracted from a parallel English-Chinese corpus, based on the assumption that two English phrases  $\phi_1$  and  $\phi_2$  that are often aligned to the same Chinese phrase  $\xi$  are likely to be paraphrases and, hence, can be treated as a paraphrasing rule  $\phi_1 \leftrightarrow \phi_2$ . This *pivoting* was used, for example, by Bannard and Callison-Burch (2005), and it underlies several other paraphrase extraction methods (Riezler et al., 2007; Callison-Burch, 2008; Kok and Brockett, 2010). Zhao et al. (2009b) provide approximately one million rules, but we use only approximately half of them, because we use only rules that can shorten a sentence, and only in the direction that shortens the sentence.

From each extractive candidate  $e_{ij}$ , we produced abstractive candidates  $a_{ij.1}$ ,  $a_{ij.2}$ , ...,  $a_{ij.m_{ij}}$  (Figure 6.1) by applying a single (each time different) applicable paraphrasing rule to  $e_{ij}$ . From each of the resulting abstractive candidates  $a_{ij.l}$ , we produced further abstractive candidates  $a_{ij.l.1}, a_{ij.l.2}, \ldots, a_{ij.l.m_{ij,l}}$  by applying again a single (each time different) rule. We repeated this process in a breadth-first manner, allowing up to at most  $rule_{max} = 5$  rule applications to an extractive candidate  $e_{ij}$ , i.e., up to depth six in Figure 6.1, and up to a total of  $abstr_{max} = 50$  abstractive candidates per  $e_{ij}$ . Zhao et al. (2009b) associate each paraphrasing rule with a score, intended to indicate its quality.<sup>6</sup> Whenever multiple paraphrasing rules could be applied, we applied the rule with the highest score first.

#### 6.3.3 Human judgement annotations

For each one of the 346 sources  $s_i$ , we placed its extractive (at most  $k_{max} = 10$ ) and abstractive (at most  $abstr_{max} = 50$ ) candidate compressions into a single pool (extractive and abstractive together), and we selected from the pool the (at most) 10 candidate

<sup>&</sup>lt;sup>6</sup>Each rule is actually associated with three scores. We use the 'Model 1' score; see Zhao et al. (2009b) for details.

		Training part			Test part	
GM	extractive	abstractive	total	extractive	abstractive	total
score	candidates	candidates	candidates	candidates	candidates	candidates
2	13 (1.3%)	10 (1.3%)	23 (1.3%)	19 (1.9%)	2 (0.4%)	21 (1.5%)
3	26 (2.7%)	28 (3.6%)	54 (3.1%)	10 (1.0%)	0 (0%)	10 (0.7%)
4	55 (5.8%)	29 (5.1%)	94 (5.5%)	51 (5.3%)	26 (6.2%)	77 (5.5%)
5	52 (5.5%)	65 (8.5%)	117 (6.9%)	77 (8.0%)	42 (10.0%)	119 (8.6%)
6	102 (10.9%)	74 (9.7%)	176 (10.3%)	125 (13.0%)	83 (19.8%)	208 (15.1%)
7	129 (13.8%)	128 (16.8%)	257 (15.1%)	151 (15.7%)	53 (12.6%)	204 (14.8%)
8	157 (16.8%)	175 (23.0%)	332 (19.5%)	138 (14.3%)	85 (20.3%)	223 (16.1%)
9	177 (18.9%)	132 (17.3%)	309 (18.2%)	183 (19.0%)	84 (20.1%)	267 (19.3%)
10	223 (23.8%)	110 (14.4%)	333 (19.6%)	205 (21.3%)	43 (10.2%)	248 (18.0%)
total	934 (55.1%)	761 (44.9%)	1,695 (100%)	959 (69.6%)	418 (30.4%)	1,377 (100%)

Table 6.1: Distribution of GM scores (grammaticality plus meaning preservation) in our dataset.

compressions  $c_{ij}$  with the highest language model scores, computed using a 3-gram language model.<sup>7</sup> For each  $c_{ij}$ , we formed a pair  $\langle s_i, c_{ij} \rangle$ , where  $s_i$  is a source sentence and  $c_{ij}$  a candidate (extractive or abstractive) compression. This led to 3,072  $\langle s_i, c_{ij} \rangle$  pairs. Each pair was given to a human judge, who scored it for grammaticality (how grammatical  $c_{ij}$  was) and meaning preservation (to what extent  $c_{ij}$  preserved the most important information of  $s_i$ ). <sup>8</sup> Both scores were provided on a 1–5 scale (1 for rubbish, 5 for perfect). The dataset that we use in the following sections and that we made publicly available comprises the 3,072 pairs and their grammaticality and meaning preservation scores.

We define the GM score of an  $\langle s_i, c_{ij} \rangle$  pair to be the sum of its grammaticality and meaning preservation scores. Table 6.1 shows the distribution of GM scores in the 3,072 pairs. Low GM scores (2–5) are less frequent than higher scores (6–10), but this is not surprising given that we selected pairs whose  $c_{ij}$  had high language model scores, that we used the  $k_{max}$  extractive compressions of each  $s_i$  that GA-EXTR considered best, and that we assigned higher preference to applying paraphrasing rules with higher scores. We note, however, that applying a paraphrasing rule does not necessarily preserve neither grammaticality nor meaning, even if the rule has a high score. Szpektor et al. (2008) point out that, for example, a rule like "X acquire Y"  $\leftrightarrow$  "X buy Y" may work well in many contexts, but not in "Children acquire language quickly". Similarly, "X charged Y with"  $\leftrightarrow$  "X accused Y of" should not be applied to sentences about batteries. Many (but not all) inappropriate rule applications lead to low language model scores, which is partly why there are more extractive than abstractive candidate compressions in the dataset; another reason is that few or no paraphrasing rules apply to some of the

<sup>&</sup>lt;sup>7</sup>We used SRILM with modified Kneser-Ney smoothing (Stolcke, 2002). We trained the language model on approximately 4.5 million sentences from the TIPSTER corpus.

<sup>&</sup>lt;sup>8</sup>The annotation guidelines are given in Appendix A.

extractive candidates.

We use 1,695 pairs (from 188 source sentences) of the 3,072 pairs to train different versions of our abstractive compressor's ranking component, discussed below, and 1,377 pairs (from 158 sources) as a test set.

#### 6.3.4 Inter-annotator agreement

Although we used a total of 16 judges (computer science students, fluent, though not native English speakers), each one of the 3,072 pairs was scored by a single judge, because a preliminary study indicated reasonably high inter-annotator agreement. More specifically, before the dataset was constructed, we created 161  $\langle s_i, c_{ij} \rangle$  pairs (from 22 source sentences) in the same way, and we gave them to 3 of the 16 judges. Each pair was scored by all three judges. The average (over pairs of judges) Pearson correlation of the grammaticality, meaning preservation, and GM scores, was 0.63, 0.60, and 0.69, respectively.<sup>9</sup> We conjecture that the higher correlation of GM scores, compared to grammaticality and meaning preservation, is due to the fact that when a candidate compression looks bad the judges sometimes do not agree if they should reduce the grammaticality or the meaning preservation score, but the difference does not show up in the GM score (the sum). Table 6.2 shows the average correlation of the GM scores of the three judges on the 161 pairs, and separately for pairs that involved extractive candidates, since the paraphrasing stage that is involved in the abstractive candidates makes the task

<sup>&</sup>lt;sup>9</sup>The Pearson correlation ranges in [-1, +1] and measures the linear relationship of two variables. A correlation of +1 indicates perfect positive relationship, while -1 indicates perfect negative relationship; a correlation of 0 signals no relationship.

	candidate	average Pearson	
	compressions	correlation	
Extractive	112	0.71	
Abstractive	49	0.64	
All	161	0.69	

Table 6.2: Inter-annotator agreement on GM scores.

more subjective.<sup>10</sup>

#### 6.3.5 Performance boundaries

When presented with two pairs  $\langle s_i, c_{ij} \rangle$  and  $\langle s_i, c_{ij'} \rangle$  with the same  $s_i$  and equally long  $c_{ij}$  and  $c_{ij'}$ , an ideal ranking component should prefer the pair with the highest GM score. More generally, to consider the possibly different lengths of  $c_{ij}$  and  $c_{ij'}$ , we first define the compression rate  $CR(c_{ij}|s_i)$  of a candidate compression  $c_{ij}$  as follows, where  $|\cdot|$  is length in characters; lower values of CR are better.

$$\operatorname{CR}(c_{ij}|s_i) = \frac{|c_{ij}|}{|s_i|}$$

The GMC $_{\gamma}$  score of a candidate compression, which also considers the compression rate by assigning it a weight  $\gamma$ , is then defined as follows.

$$GMC_{\gamma}(c_{ij}|s_i) = GM(c_{ij}|s_i) - \gamma \cdot CR(c_{ij}|s_i)$$

For a given  $\gamma$ , when presented with  $\langle s_i, c_{ij} \rangle$  and  $\langle s_i, c_{ij'} \rangle$ , an ideal ranking component should prefer the pair with the highest GMC $\gamma$  score.

The upper curve of the left diagram of Figure 6.2 shows the performance of an ideal ranking component, an *oracle*, on the test part of the dataset. For every source  $s_i$ , the

 $<sup>^{10}</sup>$ The correlation that we measured on extractive candidates (0.71) is very close to the corresponding figure (0.746) that has been reported by Clarke and Lapata (2006b).

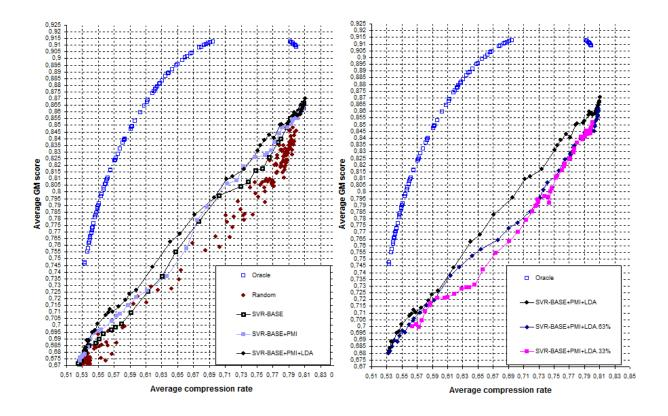


Figure 6.2: Results of three SVR-based ranking components on our dataset, along with performance boundaries obtained using an oracle and a random baseline. The right diagram shows how the performance of our best SVR-based ranking component is affected when using only 33% and 63% of the training examples.

oracle selects the  $\langle s_i, c_{ij} \rangle$  pair (among the at most 10 pairs of  $s_i$ ) for which  $GMC_{\gamma}(c_{ij}|s_i)$ is maximum; if two pairs have identical  $GMC_{\gamma}$  scores, it prefers the one with the lowest  $CR(c_{ij}|s_i)$ . The vertical axis shows the average  $GM(c_{ij}|s_i)$  score of the selected pairs, for all the  $s_i$  sources, and the horizontal axis shows the average  $CR(c_{ij}|s_i)$ . Different points of the curve are obtained by using different  $\gamma$  values. As the selected candidates get shorter (lower compression rate), the average GM score decreases, as one would expect.<sup>11</sup>

<sup>&</sup>lt;sup>11</sup>The discontinuity in the oracle's curve for average compression rates above 0.7, i.e., when long compressions are only mildly penalized, is caused by the fact that many long candidate compressions

The other curves of Figure 6.2 correspond to alternative ranking components that we tested, discussed below, which do not consult the judges' GM scores. For each  $s_i$ , these ranking components attempt to guess the GM scores of the  $\langle s_i, c_{ij} \rangle$  pairs that are available for  $s_i$ , and they then rank the pairs by  $GMC_{\gamma}$  using the guessed GM scores. The lower points of the left diagram were obtained with a baseline ranking component that assigns a *random* GM score to each pair. The oracle and the baseline can be seen as establishing upper and lower performance boundaries of ranking components on our dataset.

# 6.4 Our abstractive compressor

Our abstractive sentence compressor operates in two stages. Given a source sentence  $s_i$ , extractive and abstractive candidate compressions are first generated as in Sections 6.3.1 and 6.3.2. In a second stage, a ranking component is used to select the best candidate. Below we discuss the three SVR-based ranking components that we experimented with.

#### 6.4.1 Ranking candidates with an SVR

Recall that an SVR is very similar to a Support Vector Machine (Vapnik, 1998; Cristianini and Shawe-Taylor, 2000; Joachims, 2002), but it is trained on examples of the form  $\langle x_l, y(x_l) \rangle$ , where each  $x_l \in \mathbb{R}^n$  is a vector of *n* features, and  $y(x_l) \in \mathbb{R}$ . The SVR learns a function  $f : \mathbb{R}^n \to \mathbb{R}$  intended to return f(x) values as close as possible to the correct y(x) values.<sup>12</sup> In our case, each vector  $x_{ij}$  contains features providing informahave high and almost equal GM scores, but still very different compression rates; hence, a slight modification of  $\gamma$  leads the oracle to select candidates with the same GM scores, but very different compression rates.

<sup>12</sup>We use LIBSVM (http://www.csie.ntu.edu.tw/ ~cjlin/libsvm) with an RBF kernel, which permits the SVR to learn non-linear functions. We also experimented with a ranking SVM, but tion about an  $\langle s_i, c_{ij} \rangle$  pair of a source sentence  $s_i$  and a candidate compression  $c_{ij}$ . For pairs that have been scored by human judges, the  $f(x_{ij})$  returned by the SVR should ideally be  $y(x_{ij}) = GMC_{\gamma}(c_{ij}|s_i)$ ; once trained, however, the SVR may be presented with  $x_{ij}$  vectors of unseen  $\langle s_i, c_{ij} \rangle$  pairs.

For an unseen source  $s_i$ , our abstractive compressor first generates extractive and abstractive candidates  $c_{ij}$ , it then forms the vectors  $x_{ij}$  of all the pairs  $\langle s_i, c_{ij} \rangle$ , and it returns the  $c_{ij}$  for which the SVR's  $f(x_{ij})$  is maximum. On a test set (like the test part of our dataset), if the  $f(x_{ij})$  values the SVR returns are very close to the corresponding  $y(x_{ij}) = \text{GMC}_{\gamma}(c_{ij}|s_i)$  scores, the ranking component will tend to select the same  $c_{ij}$  for each  $s_i$  as the oracle, i.e., it will achieve optimum performance.

#### 6.4.2 Base form of our SVR ranking component

The simplest form of our SVR-based ranking component, called SVR-BASE, uses vectors  $x_{ij}$  that include the following features of  $\langle s_i, c_{ij} \rangle$ . Hereafter, if  $c_{ij}$  is an extractive candidate, then  $e(c_{ij}) = c_{ij}$ ; otherwise  $e(c_{ij})$  is the extractive candidate that  $c_{ij}$  was derived from by applying paraphrasing rules.<sup>13</sup>

- The language model score of  $s_i$  and  $c_{ij}$  (2 features), computed as in Section 6.3.3.
- The  $F(e(c_{ij})|s_i)$  score that GA-EXTR returned.
- The compression rate  $CR(e(c_{ij})|s_i)$ .
- The number (possibly zero) of paraphrasing rules that were applied to  $e(c_{ij})$  to produce  $c_{ij}$ .

the results were slightly inferior.

<sup>&</sup>lt;sup>13</sup>All the feature values are normalized in [0, 1]; this also applies to the  $GMC_{\gamma}$  scores when they are used by the SVR. The  $e(c_{ij})$  of each  $c_{ij}$  and the paraphrasing rules that were applied to  $e(c_{ij})$  to produce  $c_{ij}$  are also included in the dataset.

#### 6.4.3 Additional PMI-based features

For two words  $w_1, w_2$ , their PMI score is:

$$PMI(w_1, w_2) = \log \frac{P(w_1, w_2)}{P(w_1) \cdot P(w_2)}$$

where  $P(w_1, w_2)$  is the probability of  $w_1, w_2$  co-occurring; we require them to co-occur in the same sentence at a maximum distance of 10 tokens.<sup>14</sup> If  $w_1, w_2$  are completely independent, then their PMI score is zero. If they always co-occur, their PMI score is maximum, equal to  $-\log P(w_1) = -\log P(w_2)$ .<sup>15</sup> We use PMI to assess if the words of a candidate compression co-occur as frequently as those of the source sentence; if not, this may indicate an inappropriate application of a paraphrasing rule (e.g., having replaced "charged *Y* with" by "*X* accused *Y* of" in a sentence about batteries).

More specifically, we define the PMI( $\sigma$ ) score of a sentence  $\sigma$  to be the average PMI( $w_i, w_j$ ) of every two content words  $w_i, w_j$  that co-occur in  $\sigma$  at a maximum distance of 10 tokens; below *N* is the number of such pairs.

$$\text{PMI}(\sigma) = \frac{1}{N} \cdot \sum_{i,j} \text{PMI}(w_i, w_j)$$

In our second SVR-based ranking component, SVR-PMI, we compute  $PMI(s_i)$ , PMI(e), and  $PMI(c_{ij})$ , and we include them as three additional features; otherwise SVR-PMI is identical to SVR-BASE.

<sup>&</sup>lt;sup>14</sup>We used texts from TIPSTER and AQUAINT, a total of 953 million tokens, to estimate PMI $(w_1, w_2)$ .

<sup>&</sup>lt;sup>15</sup>A problem with PMI is that two frequent and completely dependent words receive lower scores than two other, less frequent completely dependent words (Manning and Schutze, 2000). Pecina (2005), however, found PMI to be the best collocation extraction measure; and Newman et al. (2010) found it to be the best measure of 'topical coherence' for sets of words.

#### 6.4.4 Additional LDA-based features

Our third SVR-based ranking component includes features from a Latent Dirichlet Allocation (LDA) model (Blei et al., 2003). Recall that, LDA models assume that each document d of |d| words  $w_1, \ldots, w_{|d|}$  is generated by iteratively (for  $r = 1, \ldots, |d|$ ) selecting a topic  $t_r$  from a document-specific multinomial distribution P(t|d) over K topics, and then (for each r) selecting a word  $w_r$  from a topic-specific multinomial distribution P(w|t) over the vocabulary.<sup>16</sup> The probability, then, of encountering a word w in a document d is the following.

$$P(w|d) = \sum_{t} P(w|t) \cdot P(t|d)$$
(6.1)

An LDA model can be trained on a corpus to estimate the parameters of the distributions it involves; and given a trained model, there are methods to infer the topic distribution  $P(t|\hat{d})$  of a new document  $\hat{d}$ .<sup>17</sup>

In our case, we treat each source sentence as a new document  $\hat{d}$ , and we use an LDA model trained on a generic corpus to infer the topic distribution  $P(t|\hat{d})$  of the source sentence.<sup>18</sup> We assume that a good candidate compression should contain words with high  $P(w|\hat{d})$ , computed as in Equation 6.1 with  $P(t|d) = P(t|\hat{d})$  and using the P(w|t) that was learnt during training, because words with high  $P(w|\hat{d})$  are more likely to express (high P(w|t)) prominent topics (high  $P(t|\hat{d})$ ) of the source.

Consequently, we can assess how good a candidate compression is by computing the average  $P(w|\hat{d})$  of its words; we actually compute the average  $\log P(w|\hat{d})$ . More

<sup>&</sup>lt;sup>16</sup>The document-specific parameters of the first multinomial distribution are drawn from a Dirichlet distribution.

<sup>&</sup>lt;sup>17</sup>We use MALLET (http://mallet.cs.umass.edu), with Gibbs sampling (Griffiths and Steyvers, 2004). We set K = 800, having first experimented with K = 200,400,600,800,1000.

<sup>&</sup>lt;sup>18</sup>We trained the LDA model on approximately 106,000 articles from the TIPSTER and AQUAINT corpora.

specifically, for a given source  $s_i$  and another sentence  $\sigma$ , we define LDA( $\sigma | s_i$ ) as follows ( $\hat{d} = s_i$ ), where  $w_1, \dots, w_{|\sigma|}$  are now the words of  $\sigma$ , ignoring stop-words.

$$LDA(\sigma|s_i) = \frac{1}{|\sigma|} \cdot \sum_{r=1}^{|\sigma|} \log P(w_r|s_i)$$

In our third SVR-based ranking component, SVR-PMI-LDA, the feature vector  $x_{ij}$  of each  $\langle s_i, c_{ij} \rangle$  pair includes LDA $(c_{ij}|s_i)$ , LDA $(e(c_{ij})|s_i)$ , and LDA $(s_i|s_i)$  as additional features; otherwise, SVR-PMI-LDA is identical to SVR-PMI. The third feature allows the SVR to check how far LDA $(c_{ij}|s_i)$  and LDA $(e(c_{ij})|s_i)$  are from LDA $(s_i|s_i)$ .

# 6.5 Best configuration of our method

To assess the performance of SVR-BASE, SVR-PMI, and SVR-PMI-LDA, we trained the three SVR-based ranking components on the training part of our dataset, and we evaluated them on the test part. We repeated the experiments for 81 different  $\gamma$  values to obtain average GM scores at different average compression rates (Section 6.3.5). The resulting curves of the three SVR-based ranking components are included in Figure 6.2 (left diagram). Overall, SVR-PMI-LDA performed better than SVR-PMI and SVR-BASE, since it achieved the best average GM scores throughout the range of average compression rates. In general, SVR-PMI also performed better than SVR-BASE, though the average GM score of SVR-BASE was sometimes higher. All three SVR-based ranking components performed better than the random baseline, but worse than the oracle; hence, there is scope for further improvements in the ranking components, which is also why we believe other researchers may wish to experiment with our dataset.

The oracle selected abstractive (as opposed to simply extractive) candidates for 20 (13%) to 30 (19%, depending on  $\gamma$ ) of the 158 source sentences of the test part; the same applies to the SVR-based ranking components. Hence, good abstractive candidates (or at

least better than the corresponding extractive ones) are present in the dataset. Humans, however, produce mostly abstractive compressions, as already discussed; the fact that the oracle (which uses human judgements) does not select abstractive candidates more frequently may be an indication that more or better abstractive candidates are needed. We plan to investigate alternative methods to produce more abstractive candidates in future work. For example, one could translate each source to multiple pivot languages and back to the original language by using multiple commercial machine translation engines instead of, or in addition to applying paraphrasing rules. An approach of this kind has been proposed for sentence paraphrasing (Zhao et al., 2010).

The right diagram of Figure 6.2 shows how the performance of SVR-PMI-LDA is affected when using 33% or 63% of the training  $\langle s_i, c_i \rangle$  pairs. As more examples are used, the performance improves, suggesting that better results could be obtained by using more training data. Finally, Table 6.4 shows examples of good and bad compressions the abstractive compressor produced with SVR-PMI-LDA.

# 6.6 Best configuration against GA-EXTR

Finally, we compared the best configuration of our abstractive sentence compression system (SVR-PMI-LDA) against GA-EXTR, i.e., the extractive sentence compression system of the previous chapter. We used 139 source sentences of the compression dataset of Cohn and Lapata (2008) which were not used in the previous experiments. We generated compressions using GA-EXTR and SVR-PMI-LDA. The latter produced 34 abstractive compressions (24.4%). As in our previous experiments SVR-PMI-LDA considered only the candidates of each source with the 10 top LM scores.

The generated sentences were given to two annotators which were asked to rate the sentences in terms of grammaticality and meaning preservation following the same guidelines as in the case of corpus annotation. To avoid bias, each judge saw only one compression of the same source sentence and the pairs (source, compression) were presented in a random order. The judges average ratings are presented in Table 6.3.

system	CR(%)	G	М
GA-EXTR	71.1	4.66	3.96
SVR-PMI-LDA	70.3	4.59	3.87

Table 6.3: SVR-BASE-PMI-LDA vs. GAEXTR. G:grammaticality, M:meaning preservation, CR: Compression rate.

Our abstractive system is comparable in terms of grammaticality and meaning preservation to our extractive system and has slightly lower CR (better compression). We used Analysis of Variance (ANOVA) followed by post-hoc Tukey tests to check whether the mean grammaticality and meaning preservation scores of the two systems differ significantly (p < 0.05); the tests showed that the differences are not statistically significant.

## 6.7 Conclusions and future work

We constructed a new dataset that can be used to train and evaluate the ranking components of generate-and-rank abstractive sentence compressors. The dataset contains pairs of source sentences and candidate extractive or abstractive compressions which have been scored by human judges for grammaticality and meaning preservation. We discussed how performance boundaries for ranking components that use the dataset can be established by using an oracle and a random baseline, and by considering different compression rates.

We used the dataset to train and evaluate three different SVR-based ranking components of a new abstractive sentence compressor that we developed with gradually more

#### CHAPTER 6. ABSTRACTIVE SENTENCE COMPRESSION

source	generated
Gillette was considered a leading financial analyst on the beverage in-	Gillette was seen as a leading financial analyst on the beverage industry
dustry - one who also had an expert palate for wine tasting.	- one who also had an expert palate.
Nearly 200,000 lawsuits were brought by women who said they suf-	Lawsuits were made by women who said they suffered injuries ranging
fered injuries ranging from minor inflammation to infertility and in	from inflammation to infertility in some cases, death.
some cases, death.	
Marcello Mastroianni, the witty, affable and darkly handsome Italian	Marcello Mastroianni died Wednesday at his home.
actor who sprang on international consciousness in Federico Fellini's	
1960 classic "La Dolce Vita," died Wednesday at his Paris home.	
A pioneer in laparoscopy, he held over 30 patents for medical instru-	He held over 30 patents for the medical tools used in abdominal surgery.
ments used in abdominal surgery such as tubal ligations.	
LOS ANGELES - James Arnold Doolittle, a Los Angeles dance im-	James Arnold Doolittle, a Los Angeles dance impresario is dead.
presario who brought names such as Joffrey and Baryshnikov to local	
dance stages and ensured that a high-profile "Nutcracker Suite" was	
presented here every Christmas, has died.	
After working as a cashier for a British filmmaker in Rome, he joined	After working as a cashier for a British filmmaker in Rome, he joined
an amateur theatrical group at the University of Rome, where he was	an amateur group at the University of Rome, where he was using some
taking some classes.	classes.
He was a 1953 graduate of the Johns Hopkins Medical School and after	He was a graduate of the Johns Hopkins Medical School and traveled
completing his residency in gynecology and surgery, traveled to Den-	to Denmark where he joined a member of the National Cancer Center
mark where he joined the staff of the National Cancer Center there.	there.
Mastroianni, a comic but also suave and romantic leading man in some	Mastroianni, a leading man in some 120 motion pictures, had subjected
120 motion pictures, had suffered from pancreatic cancer.	to cancer.

#### Table 6.4: Examples of good (upper five) and bad (lower three) compressions generated

by our abstractive compressor.

elaborate feature sets. The feature set of the best ranking component that we tested includes language model scores, the confidence and compression rate of the underlying extractive compressor, the number of paraphrasing rules that have been applied, word co-occurrence features, as well as features based on an LDA model.

Finally, we showed by carrying out a human evaluation that the best configuration of our abstractive compression system is comparable to our state-of-the-art extractive compressor of the previous chapter. The abstractive compressor produces more varied compressions (because of the paraphrasing it involves) with a slightly better compression rate and negligible differences in grammaticality and meaning preservation, but it requires more resources (e.g., paraphrasing rules, a trained LDA model) and additional processing time (e.g., to apply the rules and select among more candidates using a more elaborate feature set). Hence, for practical purposes, the extractive compressor of the previous chapter seems preferable, but we hope that our abstractive compressor may be further refined in future work.

# **Chapter 7**

# Generating Extractive News Summaries using Integer Linear Programming

# 7.1 Introduction and related work

When building summaries we aim to generate summaries that are simultaneously relevant to a query (when one exists), grammatical, non-redundant (not repeating the same information), and coherent, taking also into account the summary length limit. Optimizing all (or some) of these properties at the same time is feasible using an Integer Linear Programming (ILP) model. Experimental evaluation has shown that such ILP models manage to generate summaries that are better or at least comparable to those produced by state-of-the-art systems (McDonald, 2007; Gillick and Favre, 2009; Nishikawa et al., 2010a). In this chapter we focus on optimizing summary relevance and non-redundancy (also called diversity).

The first ILP model for summarization was proposed by McDonald (2007). It at-

tempts to produce informative and non-redundant summaries using the following formulation.

$$\max_{x,y} \sum_{i=1}^{n} Rel(s_i) \cdot x_i - \sum_{i=1}^{n} \sum_{j=i+1}^{n} sim(s_i, s_j) \cdot y_{i,j}$$
(7.1)

subject to:

$$\sum_{i=1}^{n} l_{i} \cdot x_{i} \leq L_{max},$$
  

$$y_{i,j} - x_{i} \leq 0,$$
  

$$y_{i,j} - x_{j} \leq 0,$$
  

$$y_{i} + x_{j} - y_{i,j} \leq 1$$
(7.2)

 $Rel(s_i)$  is the relevance score of sentence  $s_i$ ,  $l_i$  is the length of  $s_i$  (in words),  $sim(s_i, s_j)$  is the similarity of two sentences  $s_i$ ,  $s_j$  and  $L_{max}$  is the maximum allowed length of the generated summary. The  $x_i$  variables are binary and indicate whether or not the corresponding sentences  $s_i$  are included (selected) in the summary. The  $y_{i,j}$  variables are also binary and indicate whether or not both  $s_i$  and  $s_j$  are included in the summary.

Experimental evaluation of McDonald's ILP model has shown that it achieves better ROUGE scores in various datasets (DUC 2005, DUC 2003) than a method that approximates the same objective using a greedy algorithm. However, the ILP model's ROUGE scores are not always better than those obtained using a modified version of the Knapsack dynamic programming algorithm. The original knapsack algorithm is given a set of objects, each with a weight and value. It finds a subset of the objects, so that the total value of the subset's objects is the maximum possible, and its total weight is less or equal to the size (weight) K of the knapsack. In our summarization setting, the size K, the object values, and the object weights correspond to the summary length limit, the sentence relevance scores, and the sentence lengths, respectively. The Knapsack algorithm was modified by McDonald to take into account the similarities between sentences; however, the resulting algorithm does not guarantee finding a global optimum of the objective function 7.1. McDonald (2007) has shown that the proposed ILP model corresponds to an NP-hard problem, and therefore, it is intractable for a large number of sentences. Moreover, McDonald (2007) carried out a set of experiments that showed that the model does not scale up well in practice, the major reason being the  $O(n^2)$ variables used to model the redundancy between sentences.

In a more recent approach, Berg-Kirkpatrick et al. (2011) present an ILP model based on the notion of "concepts". These so called concepts are defined as word bigrams extracted from the source sentences of the document collection that we aim to summarize. Each bigram  $b_i$  has a weight  $w_i$  that indicates its importance; in the simplest case,  $w_i$  is estimated as the frequency of  $b_i$  in the document collection. The ILP objective of Berg-Kirkpatrick et al. (2011) selects (as most salient) the source sentences with the most important concepts of the documents, i.e., the sentences whose bigrams  $b_i$  have the maximum sum of weights  $w_i$ . The proposed model also indirectly maximizes summary diversity (non-redundancy), since higher values of the objective (usually) correspond to the selection of many different concepts. The ILP formulation of Berg-Kirkpatrick et al. (2011), which is given below, also takes into account the possible subtree cuts of each source sentence's parse tree; these cuts give rise to different (extractive) compressions of the source sentence.

$$\max_{b,z,x} \sum_{i=1}^{|B|} w_i \cdot b_i + \sum_{i=1}^{|C|} u_i \cdot z_i$$
(7.3)

subject to:

$$\sum_{i=1}^{n} l_i \cdot x_i \le L_{max},\tag{7.4}$$

Additional contraints are also included to ensure consistency between sentences and concepts; see Berg-Kirkpatrick et al. (2011)'s work for details. Again,  $w_i$  are the

weights of the concepts,  $b_i$  are binary variables indicating which concepts are selected;  $x_i$  are binary variables showing which sentences are selected, and  $L_{max}$  is the maximum summary length;  $u_i$  are the weights of the subtree cuts, and  $z_i$  are binary variables indicating which cuts are used.

The  $w_i$  and  $u_i$  values are estimated as weighted sums of features, with features defined on the bigrams and the subtree cuts, respectively. For example, the features for  $b_i$ include  $b_i$ 's frequency in the document collection, and the minimum sentence position (in its document, e.g., third sentence in a document) of the sentences that contain  $b_i$ . On the other hand, the features for  $u_i$  characterize the deleted subtree, i.e., they show if it is a relative clause, a temporal phrase, etc. Berg-Kirkpatrick et al. (2011) present a method based on a soft-margin Support Vector Machine (Tsochantaridis et al., 2004) to learn the feature weights. They train their model on human authored summaries using a bigram recall loss function similar to ROUGE-2. Experimental evaluation has shown that their ILP model achieves higher ROUGE scores on TAC 2008 data than a noncompressive version of same model, and without any significant decrease in linguistic quality scores, unlike previous approaches (Gillick and Favre, 2009).<sup>1</sup> Moreover, these ROUGE scores are the best reported for the TAC 2008 dataset. However, as also noted by Berg-Kirkpatrick et al. (2011), by optimizing bigram recall their model learns to delete subtrees in order to improve the relevance score of the summary, without considering its grammaticality. It seems that Berg-Kirkpatrick et al. (2011) ensure grammaticality by allowing only a limited set of subtree deletions (e.g., a relative clause or a temporal phrase).

Related to our work is also the approach of Lin and Bilmes (2011), in which the best summary of a document collection is selected by maximizing a monotone submodular

<sup>&</sup>lt;sup>1</sup>The non-compressive version omits the second term of the equation 7.3 and, therefore, ignores the (extractive) possible compressions of each source sentence.

function. Maximization of such functions is an NP-hard problem; however, there is a greedy algorithm that approximates the optimum by a constant factor. Lin and Bilmes (2011) initially show that several previous summarization approaches (formulations) correspond to submodular functions. They then propose their own set of submodular functions F(S) for generic and query-focused summarization.

$$F(S) = L(S) + \lambda \cdot R(S) \tag{7.5}$$

These functions combine relevance L(S) and diversity R(S). Experimental evaluation has shown that the approach of Lin and Bilmes (2011) achieves high ROUGE scores on several datasets (DUC 2003, 2005, 2006 and 2007).

Inspired from previous ILP approaches, we build a hybrid method which uses an SVR model to estimate the relevance of each sentence (Galanis and Malakasiotis, 2008; Schilder and Ravikumar, 2008), as well as a concept (bigram) coverage measure to estimate the diversity of the summary. Relevance and diversity are integrated in an ILP model aiming to find the optimal summary.

In the following sections, we present the SVR model we use to assign relevance scores to input sentences, our ILP and baseline models, and the experiments we carried out to select the best configuration of our models. Finally, we compare our best models with state-of-the-art summarization systems on various datasets.

## 7.2 Our models

#### 7.2.1 Estimating sentence relevance using SVR

To estimate the relevance score of a source sentence we used the Support Vector Regression (SVR) model of Chapter 4. We repeat below the features used in that SVR model. • Sentence position *SP*(*s*):

$$SP(s) = rac{position(s,d(s))}{|d(s)|}$$

where s is a sentence, position(s, d(s)) is the position (sentence order) of s in its document d(s), and |d(s)| is the number of sentences in d(s).

• Named entities *NE*(*s*):

$$NE(s) = \frac{n(s)}{len(s)}$$

where n(s) is the number of named entities in *s* and len(s) is the number of words in *s*.

- Levenshtein distance LD(s,q): The Levenshtein Distance (Levenshtein, 1966) between the query (q) and the sentence (s) counted in words.
- Word overlap WO(s, q): The word overlap (number of shared words) between the query (q) and the sentence (s), after removing stop words and duplicate words.
- Content word frequency CF(s) and document frequency DF(s) as they are defined by Schilder and Ravikumar (2008). In particular, CF(s) is defined as follows:

$$CF(s) = \frac{\sum_{i=1}^{c_s} p_c(w_i)}{c_s}$$

where  $c_s$  is the number of content words in sentence s,  $p_c(w) = \frac{m}{M}$ , m is the number of occurrences of the content word w in all input documents, and M is the total number of content word occurrences in the input documents. Similarly, DF(s) is defined as follows:

$$DF(s) = \frac{\sum_{i=1}^{c_s} p_d(w_i)}{c_s}$$

where  $p_d(w) = \frac{d}{D}$ , *d* is the number of input documents the content word *w* occurs in, and *D* is the number of all input documents.

Recall also that the target score (the score that the SVR should ideally return) for each training vector is calculated as the average of the ROUGE-2 and ROUGE-SU4 (Lin, 2004) of the sentence with the corresponding model (human-written) summaries.

#### 7.2.2 Baseline summarizers

We use two systems as baselines. The first one assigns relevance scores to all of the n input sentences using the trained SVR model and then ranks them in decreasing order. The final summary is built by sequentially selecting (in a greedy fashion) the sentence with the highest relevance score which fits in the available summary space left. The second baseline operates in the same way, except that, it also takes into account redundancy. In particular, it uses a cosine similarity and a threshold t in order to detect if a candidate sentence that we consider including in the summary is similar to a sentence already included in the summary. If the similarity is above t then the candidate is not included in the summary. Henceforth we will refer to these baseline systems as GREEDY and GREEDYRED, respectively. In fact, GREEDYRED is the summarization system that was described in Chapter 4 and has been shown to achieve state-of-the-art results on various summarization datasets.

#### 7.2.3 Extractive ILP model

In our ILP model, we use binary variables  $x_i$  and  $b_i$  that indicate which sentences  $s_i$  and which concepts are present in the summary (fig. 7.1). Following Berg-Kirkpatrick et al. (2011) we define concepts as word bigrams.

Instead of directly using the SVR score  $f_{SVR}(s_i)$  of each sentence  $s_i$ , we normalize it to [0,1] using the maximum and mimimum value of the SVR model for the *n* input

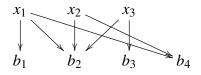


Figure 7.1: In this case, there are 3 sentences containing 4 word bigrams. For example, selecting  $x_1$  and  $x_2$  means that bigrams  $b_1$ ,  $b_2$ , and  $b_4$  are selected.

sentences:

$$a_{i} = \frac{f_{SVR}(s_{i}) - min_{i=1,\dots,n}f_{SVR}(s_{i})}{max_{i=1,\dots,n}f_{SVR}(s_{i}) - min_{i=1,\dots,n}f_{SVR}(s_{i})}$$
(7.6)

Our ILP model sums the normalized relevance scores  $(a_i)$  of the selected sentences to estimate the overall relevance Rel(S) of summary S. In addition, our model estimates the diversity Div(S) of S by calculating how many bigrams of the input sentences are present in (covered by) the summary. Both Rel(S) and Div(S) are normalized using the maximum number of sentences  $k_{max}$  that can be included in the summary and the number of input sentences (n), respectively.

$$\max_{b,x} \lambda_1 \cdot Rel(S) + \lambda_2 \cdot Div(S) =$$

$$\max_{b,x} \lambda_1 \cdot \sum_{i=1}^n \frac{a_i}{k_{max}} \cdot x_i + \lambda_2 \cdot \sum_{i=1}^{|B|} \frac{b_i}{n}$$
(7.7)

subject to:

$$\sum_{i=1}^{n} l_{i} \cdot x_{i} \leq L_{max}$$

$$\sum_{\substack{c_{j} \in B_{i} \\ \forall i : i = 1, \dots, n}} b_{j} \geq |B_{i}| \cdot x_{i}$$

$$\forall i : i = 1, \dots, n$$

$$\sum_{\substack{s_{j} \in S_{i}}} x_{j} \geq b_{i}$$
(7.9)

To estimate  $k_{max}$  we divide the maximum available space  $L_{max}$  by the length of the shortest input sentence. We set  $\lambda_1 + \lambda_2 = 1$ . The constraints guarantee that:

 $\forall i: i = 1, \dots, |B|$ 

- The summary length limit  $L_{max}$  is not violated.
- If a sentence is selected, all its bigrams are selected.  $B_i$  is the set of bigrams that appear in sentence  $s_i$ ,  $c_j$  ranges over the bigrams of  $B_i$ , and  $b_j$  is the binary variable corresponding to bigram (concept)  $c_j$ .
- If a concept c<sub>i</sub> is selected, then at least one sentence the concept appears in is also selected. Again, b<sub>i</sub> is the binary variable corresponding to c<sub>i</sub>. S<sub>i</sub> is the set of sentences that concept c<sub>i</sub> appears in; and s<sub>j</sub> is the source sentence corresponding to the binary variable x<sub>j</sub>.

In preliminary experiments we noticed that our ILP model tended to select many short sentences, which had a poor ROUGE match with the reference summaries. To address this issue we developed an alternative ILP model, whose objective function (7.11) rewards longer sentences by multiplying their relevance scores  $a_i$  with their lengths.

$$\max_{b,x} \lambda_1 \cdot \sum_{i=1}^n a_i \cdot \frac{l_i}{L_{max}} \cdot x_i + \lambda_2 \cdot \sum_{i=1}^{|B|} \frac{b_i}{n}$$
(7.11)

The constraints of the alternative model are the same as in the initial model. Henceforth we refer to these two models as ILP1 and ILP2, respectively.

# 7.3 Datasets and experimental setup

In the experiments of this chapter, we used the datasets of DUC 2005, DUC 2006, DUC 2007, and TAC 2008. Each of them contains a number of document clusters. A summary not exceeding a maximum size has to be produced for each cluster, so that the summary constitutes an answer to a given cluster-specific question. See Table 7.1 for a more detailed description of these datasets. For our experiments, we extracted all sentences from these clusters and we applied a small set of cleanup rules to remove unnecessary formatting tags present in the source documents. Finally, only sentences longer than 7 words were kept.

Dataset	docs. per cluster	clusters	reference	word limit (in
			summaries	words)
DUC 2005	25-50	50	4-9	250
DUC 2006	25	50	4	250
DUC 2007	25	45	4	250
TAC 2008	10	48	4	100

Table 7.1: Description of the datasets used in our experiments.

Our SVR-based sentence extraction model was trained on the sentences of DUC 2006 and was used to assign relevance scores to the sentences of the documents sets of DUC 2005, DUC 2007 and TAC 2008. For each document cluster, we used n = 100 sentences with the highest SVR scores as input to the baseline and ILP summarizers.

All ILP problems were solved using the implementation of the Branch & Cut method of GNU Linear Programming Kit (GLPK).<sup>2</sup>

# 7.4 Best configuration of our models

To determine which of our ILP model is better we carried out a set of experiments on the DUC 2007 dataset. We used 11 different values of  $\lambda_1$  in all ILP models, and we assessed the produced summaries using ROUGE-2. The results are presented in Figure 7.2; ILP2 is better than ILP1 for all values of  $\lambda_1$ , and its best ROUGE-2 score is obtained for  $\lambda_1 = 0.4$ . We also compared the number of selected sentences for the two models on the DUC 2007 dataset. As illustrated in Figure 7.3, ILP1 tends to select more (and shorter) sentences than ILP2, which is probably why it has inferior ROUGE scores. Interestingly, ILP2 tends to select approximately the same number of sentences for all  $\lambda_1$  values.

In Table 7.2, we present the ROUGE scores of (a) the best configuration of our ILP models ( $\lambda_1 = 0.4$ ), (b) the best GREEDYRED model, and (c) the GREEDY model, all on the DUC 2007 dataset. <sup>3</sup> We also show the scores of several state-of-the-art systems, as they were reported in the corresponding papers. As illustrated, our ILP2 model has the best ROUGE-2 score on the DUC 2007 dataset, and the second best ROUGE-SU4 score.

 $<sup>^{2}</sup>$ We used GLPK version 4.47, available from http://sourceforge.net/projects/winglpk/.

<sup>&</sup>lt;sup>3</sup>The ROUGE scores of GREEDYRED model in Table 7.2, are higher than those reported in Chapter 4 because we made several minor improvements in the experiments of this chapter. For example, we discarded stopwords before calculating the cosine similarity, and we used a more recent version of Stanford's named entity recognizer.

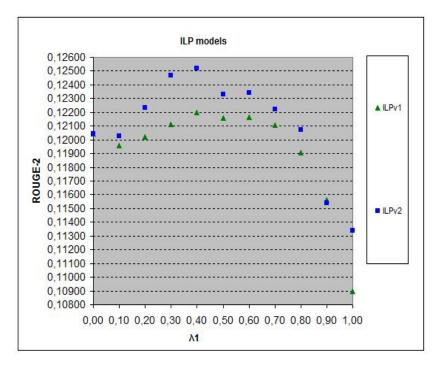


Figure 7.2: ROUGE-2 scores for our ILP models on DUC 2007 data.

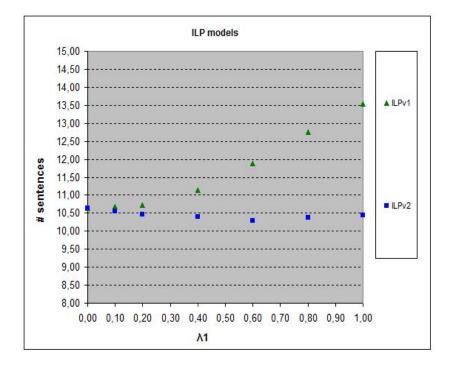


Figure 7.3: Number of selected sentences for our ILP models on DUC 2007 data.

system	ROUGE-2	ROUGE-SU4
ILP2	0.12517	0.17603
ILP1	0.12201	0.17283
GREEDYRED	0.11591	0.16908
GREEDY	0.11408	0.16651
Lin and Bilmes (2011)	0.12380	N/A
Celikyilmaz and Hakkani-Tur (2010)	0.11400	0.17200
Haghighi and Vanderwende (2009)	0.11800	0.16700
Schilder and Ravikumar (2008)	0.11000	N/A
Pingali et al. (2007) (DUC 2007)	0.12448	0.17711
Toutanova et al. (2007) (DUC 2007)	0.12028	0.17074
Conroy et al. (2007) (DUC 2007)	0.11793	0.17593
Amini and Usunier (2007) (DUC 2007)	0.11887	0.16999

Table 7.2: Comparison of the best configurations of our ILP models against state-ofthe-art summarizers on DUC 2007 data.

# 7.5 Our best configuration against state-of-the-art summarizers

We then evaluated ILP2 with  $\lambda_1 = 0.4$ , which was the best configuration on DUC 2007 data in the experiments of the previous section, against the systems that had the highest reported ROUGE scores on TAC 2008 and DUC 2005 data. <sup>4</sup> The results are illustrated in Tables 7.3 and 7.4, respectively.

system	ROUGE-2	ROUGE-SU4
ILP2	0.11168	0.14413
Berg-Kirkpatrick et al. (2011) Compr.ILP	0.11700	0.14380
Berg-Kirkpatrick et al. (2011) Extr. ILP	0.11050	0.13860
Shen and Li (2010)	0.09012	0.12094
Gillick and Favre (2009) Compr. ILP	0.11100	N/A
Gillick and Favre (2009) Extr. ILP	0.11000	N/A
Gillick et al. (2008) (run 43 in TAC 2008)	0.11140	0.14298
Gillick et al. (2008) (run 13 in TAC 2008)	0.11044	0.13985
Conroy and Schlesinger (2008) (run 60 in TAC 2008)	0.10379	0.14200
Conroy and Schlesinger (2008) (run 37 in TAC 2008)	0.10338	0.14277
Conroy and Schlesinger (2008) (run 06 in TAC 2008)	0.10133	0.13977
Galanis and Malakasiotis (2008) (run 02 in TAC 2008)	0.10012	0.13694

Table 7.3: Comparison of our ILP summarizer against state-of-the-art summarizers onTAC 2008 data.

Our ILP2 model has the best reported ROUGE-2 and ROUGE-SU4 scores on DUC 2005 data. On TAC 2008 data, ILP2 achieves the best ROUGE-SU4 score and the second

<sup>&</sup>lt;sup>4</sup>We used Set A of TAC 2008; see Section 4.5 for details.

system	ROUGE-2	ROUGE-SU4
ILP2	0.08174	0.13640
Lin and Bilmes (2011)	0.07820	N/A
Shen and Li (2010)	0.07311	0.13061
McDonald (2007) ILP	0.06100	N/A
McDonald (2007) Knapsack	0.06700	N/A
Ye et al. (2005)	0.07250	0.13160
Li et al. (2005)	0.07170	0.12970
Daume and Marcu (2005)	0.06980	0.12530

Table 7.4: Comparison of our ILP summarizer against state-of-the-art summarizers onDUC 2005 data.

ROUGE-2 score, following the compressive model of Berg-Kirkpatrick et al. (2011).

# 7.6 Conclusion

We presented two versions of an ILP model that generates summaries given a user query and a set of relevant documents. Initially, we showed that ILP2, which also uses the sentence lengths in the objective function, performs better than ILP1. We also showed that both ILP models are better than our earlier greedy summarization system (GREEDYRED) and also comparable to, or better than the top perfoming systems on the DUC 2007 dataset, using DUC 2006 data for training. We subsequently showed that ILP2, which was our best model on the DUC 2007 data (which were used as development set) is better than, or comparable to the top perfoming systems on TAC 2008 and DUC 2005 data, again using DUC 2006 data for training.

# **Chapter 8**

# Conclusions

The subject of this thesis was the automatic generation of natural language summaries. Initially, we introduced the main concepts and problems related to this task and, also, the manual and automatic measures that are used for summary evaluation. Then, we focused on the problems of sentence extraction, sentence compression (extractive and abstractive), and summary generation.

# 8.1 Sentence extraction

We presented an SVR-based model to select from a cluster of documents the sentences to be included in a summary, given a natural language query. The model was used as a component of a summarization system, which also employed a cosine similarity measure and a threshold to avoid selecting redundant sentences. A novelty of our SVR model is that the training examples are labeled using a combination of the ROUGE-2 and ROUGE-SU4 measures. These measures are broadly used for summary evaluation, because it has been shown that they correlate well with the content responsiveness scores assigned by human judges. We have experimentally evaluated our overall summarization system on existing datatasets (DUC 2007 and TAC 2008), producing summaries from news articles and blogs. In both cases, the system achieved state-of-the-art results, despite its simplicity. Nevertheless we observed that its results could be improved further by perfoming sentence compression and by jointly maximizing relevance and non-redundancy.

# 8.2 Extractive compression

We presented a novel method to generate extractive sentence compressions which operates in two stages. In the first stage multiple candidate compressions are produced by deleting branches from the dependency tree of the source sentence. To limit the number of candidates, a Maximum Entropy classifier is employed to reject unlikely actions (e.g., unlikely branch deletions). In the second stage, an SVR model is used to select the best candidate compression. Experimental evaluation of our extractive compression method has shown that it generates comparable or better compressions, compared to those of a state-of-the-art system.

## 8.3 Abstractive compression

We have also presented a novel method to generate abstractive compressions, which unlike the previous method does not just delete words. This method also operates in two stages. In the first stage, a large pool of candidate sentence compressions is generated. This pool consists of (a) extractive candidates, which are generated with our extractive compression method and, (b) abstractive candidates, which are generated by applying paraphrasing rules on the extractive candidates. In the second stage, the best candidates of the pool, in terms of grammaticality, are kept and they are ranked using an SVR model to select the best one. The feature set of this SVR includes language model scores, the confidence score of the extractive sentence compressor, the number of paraphrasing rules that have been applied, as well as features from word co-occurrence measures and Latent Dirichlet Allocation models. In order to train and evaluate different possible configurations of this method's SVR, we constructed a new publicly available dataset that contains extractive and abstractive candidates annotated with grammaticality and meaning preservation scores provided by human judges. Experimental evaluation has shown that our abstractive compressor generates more varied (because of the praphrasing) and slightly shorter sentence compressions, with a negligible deterioration in grammaticality and meaning preservation, compared to our extractive sentence compressor.

# 8.4 Summary generation

Finally, we presented an ILP model that generates summaries by jointly maximizing relevance and non-redundancy, given a user's query and a set of relevant documents. The model estimates relevance using the scores of our SVR-based sentence extraction model. Diversity is estimated by counting how many distinct bigrams of the source sentences are included in the summary. The ILP model was compared to our earlier summarization method and to several state-of-the-art systems. This comparison showed that it ranks among the top perfoming systems on widely used datasets (DUC 2005, TAC 2008, using DUC 2006 for training and DUC 2007 for development).

#### 8.5 Future work

We have already discussed some directions for future work at several points of this thesis. For example, in Chapter 4 we noted that our SVR extraction method may be

improved, if it is trained using evaluation measures that achieve higher correlation (Giannakopoulos et al., 2009) with the scores of human judges, compared to ROUGE. In Chapter 6, we noted that our abstractive compression method may also be improved, if we generate more abstractive candidates by using multiple translation engines and multiple pivot languages to paraphrase the source's extractive candidates. Moreover, the ILP model of Chapter 7 could be extended, to take into account the possible compressions of each source sentence and, therefore, produce more concise texts. Another direction is to extend the model to order appropriately the selected sentences, which would contribute to generate more coherent summaries. One could also experiment with alternative ways to extract concepts, i.e, to use parts of dependency trees instead of bigrams.

# **Appendix A**

# Abstractive Compression Annotation Guidelines

## A.1 Guidelines

Below we present the guidelines that were provided to the 16 judges that participated in the annotation of the abstractive compression dataset of Chapter 6.

#### Guidelines

Sentence compression is the task of producing a shorter form of a given sentence so that the new form is grammatical and retains the most important information of the original one.

Example 1:

source: It allowed a splinter party, Swapo-Democrats, to appropriate and register the symbol which Swapo used for nearly 30 years, a hand holding a flaming torch. compression: It allowed the Swapo-Democrats to register a 30 year old Swapo symbol,

#### APPENDIX A. ABSTRACTIVE COMPRESSION ANNOTATION GUIDELINES102

a hand holding a flaming torch .

#### Example 2:

source: For all that, observers are unanimous that Swapo will emerge with a clear majority.

compression: Despite that , all observers believe that Swapo will win .

For this evaluation task you will be given some pairs of sentences. Each pair consists of a sentence and an (automatically) generated candidate compression of it. The candidate was generated by deleting words and by applying short paraphrasing rules. Please rate each candidate in terms of grammaticality and meaning preservation following the guidelines prodided below.

**Grammaticality** (in a scale from 1 to 5) answers the question: "Is the compressed sentence grammatically well-formed?"

1-rubbish: The compressed sentence is entirely ungrammatical, to the extent that no sense can be made out of it.

2-poor: The largest part of the compressed sentence is ungrammatical.

3-fair: The largest part of the compressed sentence is grammatical, but there are some serious grammatical problems.

4-good: The compressed sentence is almost entirely grammatical; there are only some minor grammatical problems.

5-perfect: The compressed sentenced is entirely grammatical.

**Meaning** (in a scale from 1 to 5) answers the question:

"How well does the compressed sentence preserve the most important information of

#### APPENDIX A. ABSTRACTIVE COMPRESSION ANNOTATION GUIDELINES103

the source sentence?".

1-rubbish: The compressed sentence does not preserve any of the information of the source sentence.

2-poor: The compressed sentence preserves only some insignificant information of the source sentence.

3-fair: The compressed sentence preserves some important points of the source sentence.

4-good: The compressed sentence preserves the most important points of the source sentence.

5-perfect: The compressed sentence preserves all of the important points of the source sentence.

### References

- E. Althaus, N. Karamanis, and A. Koller. 2004. Computing locally coherent discourses. In *Proceedings of ACL*.
- M. R. Amini and N Usunier. 2007. A contextual query expansion approach by term clustering for robust text summarization. In *Proceedings of DUC*.
- I. Androutsopoulos and P. Malakasiotis. 2010. A survey of paraphrasing and textual entailment methods. *Journal of Artificial Intelligence Research*, 38:135–187.
- C. Bannard and C. Callison-Burch. 2005. Paraphrasing with bilingual parallel corpora. In *Proceedings of ACL*, pages 597–604, Ann Arbor, MI.
- R. Barzilay and K. McKeown. 2005. Sentence fusion for multidocument news summarization. *Computational Linguistics*, 31(3):297Ű–327.
- R. Barzilay, N. Elhadad, and K. McKeown. 2002. Inferring strategies for sentence ordering in multidocument news summarization. *Artificial Intelligence Research*, 17:35–55.
- T. Berg-Kirkpatrick, D. Gillick, and D. Klein. 2011. Jointly learning to extract and compress. In *Proceedings of the 49th Annual Meeting of the Association for Computational Linguistics: Human Language Technologies*.
- A.L. Berger, S.A. Della Pietra, and V.J. Della Pietra. 2006. A maximum entropy approach to natural language processing. *Computational Linguistics*, 22(1):39–71.
- D. Bikel. 2002. Design of a multi-lingual, parallel-processing statistical parsing engine. In *Proceedings of the 2nd International Conference on Human Language Technology Research*, pages 24–27.
- S. Blair-Goldensohn, K. Hannan, R. McDonald, T. Neylon, G. Reis, and J. Reynar. 2008. Building a Sentiment Summarizer for Local Service Reviews. In *NLPIX*.
- D. Blei, A. Ng, and M. Jordan. 2003. Latent Dirichlet allocation. In *Journal of Machine Learning Research*.
- D. Bollegala, N. Okazaki, and M. Ishizuka. 2005. A machine learning approach to sentence ordering for multi-document summarization and its evaluation. In *Proceedings of IJCNLP*.
- D. Bollegala, N. Okazaki, and M. Ishizuka. 2006. A bottom-up approach to sentence ordering for multi-document summarization. In *Proceedings of COLING-ACL*.
- S. Brody and N. Elhadad. 2010. An unsupervised aspect-sentiment model for online reviews. In *Human Language Technologies: The 2010 Annual Conference of the North American Chapter of the Association for Computational Linguistics.*

- C. Callison-Burch, M. Osborne, and P. Koehn. 2006. Re-evaluating the role of BLEU in machine translation research. In *Proceedings of EACL*, pages 249–256, Trento, Italy.
- C. Callison-Burch. 2008. Syntactic constraints on paraphrases extracted from parallel corpora. In *Proceedings of EMNLP*, pages 196–205, Honolulu, HI.
- J. Carbonell and J. Goldstein. 1998. The use of MMR, diversity-based reranking for reordering documents and producing summaries. In *Proceedings of the 21st annual international ACM SIGIR*.
- A. Celikyilmaz and D. Hakkani-Tur. 2010. A hybrid hierarchical model for multidocument summarization. In *Proceedings of the 48th Annual Meeting of the Association for Computational Linguistics*.
- C.C Chang and C.J Lin. 2001. LIBSVM: a library for Support Vector Machines. Technical report.
- D. Chiang. 2007. Hierarchical phrase-based translation. Computational Linguistics.
- J. Clarke and M. Lapata. 2006a. Constraint-based sentence compression: An integer programming approach. In *Proceedings of ACL-COLING*.
- J. Clarke and M. Lapata. 2006b. Models for sentence compression: A comparison across domains, training requirements and evaluation measures. In *Proceedings of ACL-COLING*.
- J. Clarke and M. Lapata. 2008. Global inference for sentence compression: An integer linear programming approach. *Journal of Artificial Intelligence Research*, 1(31):399–429.
- T. Cohn and M. Lapata. 2007. Large margin synchronous generation and its application to sentence compression. In *Proceedings of EMNLP-CONLL*.
- T. Cohn and M. Lapata. 2008. Sentence compression beyond word deletion. In *Proceedings of COLING*.
- T. Cohn and M. Lapata. 2009. Sentence compression as tree to tree tranduction. *Journal of Artificial Intelligence Research*, 34:637–674.
- M. Collins and T. Koo. 2005. Discriminative reranking for natural language parsing. *Computational Linguistics*, 31(1):25–69.
- J. Conroy and H. T. Dang. 2008. Mind the gap: dangers of divorcing evaluations of summary content from linguistic quality. In *Proceedings of COLING*.
- H. Conroy and J. Schlesinger. 2008. CLASSY and TAC 2008 Metrics. In *Proceedings* of TAC.

- H. Conroy, J. Schlesinger, and D. O'Leary. 2006. Topic-focused multi-document summarization using an approximate oracle score. In *Proceedings of ACL-COLING*.
- H. Conroy, J. Schlesinger, and D. O'Leary. 2007. CLASSY 2007 at DUC 2007. In *Proceedings of DUC*.
- J. Cordeiro, G. Dias, and P. Brazdil. 2009. Unsupervised induction of sentence compression rules. In *Proceedings of the ACL Workshop on Language Generation and Summarisation*.
- T. Cormen, C. Leiserson, R. Rivest, and C. Stein. 2001. *Introduction to Algorithms*. MIT Press.
- S. Corston-Oliver. 2001. Text compaction for display on very small screens. In Proceedings of the NAACL Workshop on Automatic Summarization.
- N. Cristianini and J. Shawe-Taylor. 2000. An Introduction to Support Vector Machines and Other Kernel-based Learning Methods. Cambridge University Press.
- H.D. Dang and K. Owczarzak. 2008. Overview of the tac 2008 update summarization task. In *Proceedings of Text Analysis Conference*.
- H.D. Dang and K. Owczarzak. 2009. Overview of the tac 2009 summarization track. In *Proceedings of Text Analysis Conference*.
- H.D. Dang. 2005. Overview of DUC 2005. In Proceedings of Document Understanding Conference.
- H.D. Dang. 2006. Overview of DUC 2006. In Proceedings of Document Understanding Conference.
- H. Daume and D. Marcu. 2005. Bayesian summarization at DUC and suggestion for extrinsic evaluation. In *Proceedings of DUC*.
- M.C. de Marneffe, B. MacCartney, and C. Manning. 2006. Generating typed dependency parses from phrase structure parses. In *Proceedings of LREC*, pages 449Ű– 454.
- Scott C. Deerwester, Susan T. Dumais, Thomas K. Landauer, George W. Furnas, and Richard A. Harshman. 1990. Indexing by latent semantic analysis. *Journal of the American Society of Information Science*.
- H. P. Edmundson. 1969. New methods in automatic extracting. J. ACM, 16(2):264–285.
- J Eisner. 2003. Learning non-isomorphic tree mappings for machine trasnlation. In *Proceedings of ACL*.

- M. Elsner and D. Santhanam. 2011. Learning to fuse disparate sentences. In *Proceed*ings of the Workshop on Monolingual Text-To-Text Generation.
- K. Filippova and M. Strube. 2008. Sentence fusion via dependency graph compression. In *Proceedings of EMNLP*.
- D. Galanis and I. Androutsopoulos. 2010. An extractive supervised two-stage method for sentence compression. In *Proceedings of HLT-NAACL*.
- D. Galanis and I. Androutsopoulos. 2011. A new sentence compression dataset and its use in an abstractive generate-and-rank sentence compressor. In *Proceedings of the UCNLG+Eval: Language Generation and Evaluation Workshop*.
- D. Galanis and P. Malakasiotis. 2008. AUEB at TAC 2008. In *Proceedings of Text Analysis Conference*.
- J. Ganitkevitch, C. Callison-Burch, C. Napoles, and B. Van Durme. 2011. Learning sentential paraphrases from bilingual parallel corpora for text-to-text generation. In *Proceedings of EMNLP*.
- G. Giannakopoulos, V. Karkaletsis, G. Vouros, and P. Stamatopoulos. 2009. Summarization System Evaluation Revisited: N-gram Graphs. *ACM Transactions on Speech and Language Processing*.
- D. Gillick and B. Favre. 2009. A scalable global model for summarization. In *Proceedings of the Workshop on Integer Linear Programming for Natural Language Processing*.
- D. Gillick, B. Favre, and D. Hakkani-Tur. 2008. The ICSI Summarization System at TAC 2008. In *Proceedings of TAC*.
- T. Griffiths and M. Steyvers. 2004. Finding scientific topics. In *Proceedings of the National Academy of Sciences*.
- S. Gupta, A. Nenkova, and D. Jurafsky. 2007. Measuring importance and query relevance in topic-focused multi-document summarization. In *Proceedings of ACL*.
- A. Haghighi and L. Vanderwende. 2009. Exploring content models for multi-document summarization. In *Proceedings of HLT-NAACL*.
- T. Hofmann. 1999. Probabilistic latent semantic indexing. In *Proceedings of SIGIR*, pages 50–57.
- E. Hovy, C. W. Lin, and L. Zhou. 2005. Evaluating DUC 2005 using Basic Elements. In *Proceedings of DUC*.
- E. Hovy, C. W. Lin, L. Zhou, and J. Fukumoto. 2006. Automated Summarization Evaluation with Basic Elements. In *Proceedings of LREC*.

- H. Jing. 1999. Summary generation through intelligent cutting and pasting of the input document.
- H. Jing. 2000. Sentence reduction for automatic text summarization. In *Proceedings* of ANLP.
- T. Joachims. 2002. Learning to Classify Text Using Support Vector Machines: Methods, Theory, Algorithms. Kluwer.
- D. Jurafsky and J. Martin. 2008. Speech and Language Processing. Prentice Hall.
- N. Karamanis, M. Pesio, C. Mellish, and J. Oberlander. 2009. Evaluating Centering for Information Ordering using Corpora. *Computational Linguistics*.
- D. Kauchak and R. Barzilay. 2006. Paraphrasing for automatic evaluation. In *Proceedings of the HLT-NAACL*, pages 455Ű–462, New York, NY.
- A Kazantseva and S. Szpakowicz. 2010. Summarizing short stories. *Computational Linguistics*.
- K. Knight and D. Marcu. 2002. Summarization beyond sentence extraction: A probalistic approach to sentence compression. *Artificial Intelligence*, 139(1).
- P. Koehn. 2009. Statistical Machine Translation. Cambridge University Press.
- S. Kok and C. Brockett. 2010. Hitting the right paraphrases in good time. In *Proceedings of HLT-NAACL*, pages 145–153, Los Angeles, CA.
- J. Kupiec, J. Pedersen, and F. Chen. 1995. A trainable document summarizer. In *Proceedings of 18th Annual International SIGIR Conference on Research and Development in Information Retrieval.*
- M. Lapata. 2003. Probabilistic text structuring: Expreriments with sentence ordering. In *ACL*, pages 545–552.
- V. Levenshtein. 1966. Binary codes capable of correcting deletions, insertions, and reversals. *Soviet Physice-Doklady*.
- W. Li, B. Li, Q. Chen, and M. Wu. 2005. The hong kong polytechnic university at duc2005. In *Proceedings of DUC*.
- J. Li, L. Sun, C. Kit, and J. Webster. 2007. A Query-Focused Multi-Document Summarizer Based on Lexical Chains. In *Proceedings of DUC*.
- W. Li, Y. Ouyang, Y. Hu, and F. Wei. 2008. Polyu at TAC 2008. In *Proceedings of Text Analysis Conference*.

- Z. Li, C. Callison-Burch, C. Dyer, S. Khudanpur, L. Schwartz, W. Thornton, J. Weese, and O. Zaidan. 2009. Joshua: An open source toolkit for parsing-based machine translation. In *Proceedings of the Fourth Workshop on Statistical Machine Translation*.
- G. Liassas. 2010. Automatic generation of summaries from blogs.
- H. Lin and J. Bilmes. 2011. A class of submodular functions for document summarization. In *Proceedings of the 49th Annual Meeting of the Association for Computational Linguistics: Human Language Technologies.*
- C.W. Lin and E. Hovy. 2000. The automated acquisition of topic signatures for text summarization. In *Proceedings of ACL*.
- C.W. Lin. 2004. ROUGE: A package for automatic evaluation of summaries. In *Proceedings of ACL-04 Workshop: Text Summarization Branches Out.*
- E. Lloret, A. Balahur, M. Palomar, and A. Montoyo. 2009. Towards building a competitive opinion summarization system: Challenges and keys. In *Proceedings of Human Language Technologies: The 2009 Annual Conference of the North American Chapter of the Association for Computational Linguistics, Companion Volume: Student Research Workshop and Doctoral Consortium.*
- H. P. Luhn. 1958. Automatic creation of literature abstracts. *IBM Journal of Research and Development*, 2:159–165.
- N. Madnani and B.J. Dorr. 2010. Generating phrasal and sentential paraphrases: A survey of data-driven methods. *Computational Linguistics*, 36(3):341–387.
- N. Madnani, D. Zajic, B. Dorr, N. F. Ayan, and J. Lin. 2007. Multiple alternative sentence compressions for automatic text summarization. In *Proceedings of DUC*.
- C.D. Manning and H. Schutze. 2000. Foundations of Statistical Natural Language Processing. MIT Press.
- C. D. Manning, D. Klein, and C. Manning. 2003. Optimization, maxent models, and conditional estimation without magic. In *tutorial notes of HLT-NAACL 2003 and ACL 2003*.
- R. McDonald. 2006. Discriminative sentence compression with soft syntactic constraints. In *Proceedings of EACL*.
- R. McDonald. 2007. A study of global inference algorithms in multi-document summarization. In *Proceedings of European Conference on Information Retrieval* (*ECIR*).
- Q. Mei and C. Zhai. 2008. Generating impact-based summaries for scientific literature. In *Proceedings of ACL-HLT*.

- M.F. Moens. 2007. Summarizing court decisions. *Inf. Process. Manage.*, 43(6):1748–1764.
- G. Murray, G. Carenini, and R. Ng. 2010. Generating and validating abstracts of meeting conversations: a user study. In *Proceedings of INLG*.
- C. Napoles, B. Van Durme, and C. Callison-Burch. 2011. Evaluating sentence compression: Pitfalls and suggested remedies. In *Proceedings of the Workshop on Monolingual Text-To-Text Generation*.
- A. Nenkova and K McKeown. 2003. References to named entities: a corpus study. In *Proceedings of HLT-NAACL*.
- A. Nenkova and R. Passonneau. 2004. Evaluating Content Selection in Summarization: The pyramid Method. In *Proceedings of the HLT-NAACL*.
- D. Newman, J.H. Lau, K. Grieser, and T. Baldwin. 2010. Automatic evaluation of topic coherence. In *Proceedings of HLT-NAACL*.
- H. Nishikawa, T. Hasegawa, Y. Matsuo, and G. Kikui. 2010a. Opinion summarization with integer linear programming formulation for sentence extraction and ordering. In COLING 2010: Posters.
- H. Nishikawa, T. Hasegawa, Y. Matsuo, and G. Kikui. 2010b. Optimizing informativeness and readability for sentiment summarization. In *Proceedings of the ACL Short Papers*.
- T. Nomoto. 2009. A comparison of model free versus model intensive approaches to sentence compression. In *Proceedings of EMNLP*.
- J. F. Och. 2003. Minimum error rate training in statistical machine translation. In *Proceedings of ACL*.
- K. Owczarzak. 2009. Depeval(summ): Dependency-based evaluation for automatic summaries. In *Proceedings of the Joint Conference of the 47th Annual Meeting of the ACL and the 4th International Joint Conference on Natural Language Processing of the AFNLP*.
- S. Padó, M. Galley, D. Jurafsky, and C. D. Manning. 2009. Robust machine translation evaluation with entailment features. In *Proceedings of ACL-IJCNLP*, pages 297– 305, Singapore.
- D. Paiva and R. Evans. 2005. Empirically-based control of natural language generation. In *Proceedings of ACL*.
- C. H. Papadimitriou and K. Steiglitz. 1998. *Combinatorial Optimization: Algorithms and Complexity*. Dover Publications.

- K. Papineni, S. Roukos, T. Ward, and W. J. Zhu. 2002. BLEU: a method for automatic evaluation of machine translation. In *Proceedings of ACL*, pages 311–318, Philadelphia, PA.
- P. Pecina. 2005. An extensive empirical study of collocation extraction methods. In *Proceedings of the Student Research Workshop of ACL*.
- P. Pingali, K. Rahul, and V. Vasudeva. 2007. IIIT Hyderabad at DUC 2007. In *Proceedings of DUC*.
- J. R. Quinlan. 1993. C4.5: Programs for Machine Learning. Morgan Kaufmann.
- L. H. Reeve, H. Han, and A. D. Brooks. 2007. The use of domain-specific concepts in biomedical text summarization. *Inf. Process. Manage.*, 43(6):1765–1776.
- E. Reiter and R. Dale. 2000. *Building Natural Language Generation Systems*. Cambridge University Press.
- S. Riezler, T.H. King, R. Crouch, and A. Zaenen. 2003. Statistical sentence condensation using ambiguity packing and stochastic disambiguation methods for lexicalfunctional grammar. In *Proceedings of HLT-NAACL*.
- S. Riezler, A. Vasserman, I. Tsochantaridis, V. Mittal, and Y. Liu. 2007. Statistical machine translation for query expansion in answer retrieval. In *Proceedings of ACL*, pages 464–471, Prague, Czech Republic.
- F. Schilder and K. Ravikumar. 2008. FastSum:Fast and Accurate Query-based Multidocument Summarization. In *Proceedings of ACL*.
- C. Shen and T. Li. 2010. Multi-document summarization via the minimum dominating set. In *Proceedings of the 23rd International Conference on Computational Linguistics (Coling 2010).*
- K. Sparck Jones. 1999. Automatic summarizing: factors and directions. In Inderjeet Mani and Mark T. Maybury, editors, *Advances in automatic text summarization*, chapter 1, pages 1 12. The MIT Press.
- M. Steyvers and T. Griffiths, 2007. *Probabilistic Topic Models*. Lawrence Erlbaum Associates.
- A. Stolcke. 2002. SRILM an extensible language modeling toolkit. In *Proceedings* of the International Conference on Spoken Language Processing, pages 901–904.
- V. Stoyanov and C. Cardie. 2006. Toward opinion summarization: Linking the sources. In *Proceedings of the Workshop on Sentiment and Subjectivity in Text*.
- I. Szpektor, I. Dagan, R. Bar-Haim, and J. Goldberger. 2008. Contextual preferences. In *Proceedings of ACL-HLT*, pages 683–691, Columbus, OH.

- I. Titov and R. McDonald. 2008. A joint model of text and aspect ratings for sentiment summarization. In *Proceedings of ACL-HLT*.
- K. Toutanova, C. Brockett, M. Gamon, J. Jagarlamudi, H. Suzuki, and L. Vanderwende. 2007. The PYTHY summarization system: Microsoft Research at DUC 2007. In *Proceedings of DUC*.
- S. Tratz and E Hovy. 2008. Summarization evaluation using transformed basic elements. In *Proceedings of TAC*.
- I. Tsochantaridis, T. Hofmann, T. Joachims, and Y. Altun. 2004. Support vector machine learning for independent and structured output spaces. *Machine Learning Research*, 6:1453–1484.
- V. Vandeghinste and Y. Pan. 2004. Sentence compression for automated subtitling: A hybrid approach. In *Proceedings of the ACL Workshop "Text Summarization Branches Out"*.
- L. Vanderwende, C. Brockett, and H. Suzuki. 2006. Microsoft Research at DUC 2006 – Task-focused summarization with sentence simplification and lexical expansion. In *Proceedings of DUC*.
- V. Vapnik. 1998. Statistical Learning Theory. John Wiley.
- E. Yamangil and S. M. Shieber. 2010. Bayesian synchronous tree-substitution grammar induction and its application to sentence compression. In *Proceedings of ACL*.
- S. Ye, L. Qiu, T.S. Chua, and M.Y. Kan. 2005. NUS at DUC 2005: Understanding documents via concept links. In *Proceedings of DUC*.
- D. Zajic, B. Dorr, J. Lin, D. O' Leary, J. Conroy, and J. Schlesinger. 2006. Sentence Trimming and Selection: Mixing and Matching. In *Proceedings of DUC*.
- D. Zajic. 2007. Multiple Alternative Sentence Compressions (MASC) as a Tool for Automatic Summarization Tasks. Ph.D. thesis, University of Maryland, College Park.
- S. Zhao, C. Niu, M. Zhou, T. Liu, and S. Li. 2008. Combining multiple resources to improve SMT-based paraphrasing model. In *Proceedings of ACL-HLT*, pages 1021–1029, Columbus, OH.
- S. Zhao, X. Lan, T. Liu, and S. Li. 2009a. Application-driven statistical paraphrase generation. In *Proceedings of ACL*.
- S. Zhao, H. Wang, T. Liu, and S. Li. 2009b. Extracting paraphrase patterns from bilingual parallel corpora. *Natural Language Engineering*, 15(4):503–526.

- S. Zhao, H. Wang, X. Lan, and T. Liu. 2010. Leveraging multiple MT engines for paraphrase generation. In *Proceedings of COLING*.
- L. Zhou, C.-Y. Lin, and Eduard Hovy. 2006. Re-evaluating machine translation results with paraphrase support. In *Proceedings of EMNLP*, pages 77–84.